

The new Golf and Golf Estate



Contents.

- 04 The new Golf and Golf Estate 06 Exterior 08 Interior 10 The new Golf R-line 12 The new Golf Alltrack The new Golf and Golf Estate GTD 14 The new Golf GTI and GTI Performance 20 26 The new Golf and Golf Estate R 32 The new Golf GTE and GTE Advance 38 Infotainment 42 Connectivity 44 Driver's assistance systems 46 Wheels - standard 48 Alloy wheels – optional 52 Paint 54 Upholstery 56 Combinations 62 Technical specification 70 Technology
- 72 Technical specification – GTE and GTE Advance
- 74 Dimensions
- 78 CO₂ emissions and VED bands with optional wheels
- 82 Volkswagen service



Front cover model shown is new Golf R-Line with optional 18" 'Jurva' alloy wheels, LED headlights, 'Vienna' leather upholstery and metallic paint.

Model shown is new Golf R-Line with optional 18" 'Jurva' alloy wheels, panoramic sunroof, LED headlights, 'Vienna' leather upholstery and metallic paint.

Beautifully designed. Technologically advanced.

Charismatic, confident and capable, the new Golf and Golf Estate feature a powerful new design and a wealth of technology. New generation infotainment systems and advanced driver assistance systems ensure you're equipped to handle just about anything everyday life can throw at you. And as you'd expect, it's all done with effortless style and flair. It's time to experience the future. Today.



01 Newly designed bumpers to the front and rear, a **restyled radiator grille, new headlights** with LED daytime running lights, rear LED tail lights, redesigned front wings and a fresh selection of alloy wheels and colours give a stylish updated look and feel to this iconic car. Model shown is new Golf R-Line with optional 18" 'Sebring' alloy wheels, LED headlights and Oryx White premium signature paint.





with the times while remaining true to its heritage, the latest generation Golf delivers on every level. Model shown

Interior.



01 The **Active Info Display** is a fully configurable, interactive 12.3 inch TFT display which replaces the standard analogue instrument cluster, displaying vehicle data and information on your dashboard. Five different modes allow you to customise the screen, with large or small dials as you prefer, and a number of items displayed behind them. When used in navigation mode, in conjunction with the Discover Navigation¹ or Discover Navigation Pro systems, you can move the speedometer and rev counter to the edge of the display, creating more space for the navigational map. If you wish, you can include driving, navigation and assistance functions within the graphics of the speedometer. As the Active Info Display is linked to all other assistance systems in the vehicle, any data shown in the centre console of the infotainment system, such as phone numbers or your music's compatible cover art, can also be displayed on the dash, conveniently placed directly within the driver's optimum field of vision. Standard on GTE, GTE Advance, GTD, GTD BlueLine, GTI, GTI Performance and R models, and optional on SE, SE Navigation, GT and R-Line models.

02 The **new intelligent dashboard and controls** provide a gateway to the digital world, with a sophisticated new design, larger infotainment touch-screens and intuitive operation. The large 9.2 inch display of the optional Discover Navigation Pro system features a stylish glass surface, with higher resolution display, sharper graphics clearly showing all the relevant information you need, and operable with touch, voice and gesture control. In addition, new decorative trim panels in the door, dash and centre console, along with a new selection of stylish seat upholsteries, allow you to personalise your Golf to your taste, creating your own interior ambience.

1 When the large navigation map is displayed on the full Active Info Display in conjunction with the Discover Navigation system, the navigation map cannot be displayed on the central 12.3 inch colour touch-screen.



R-Line.

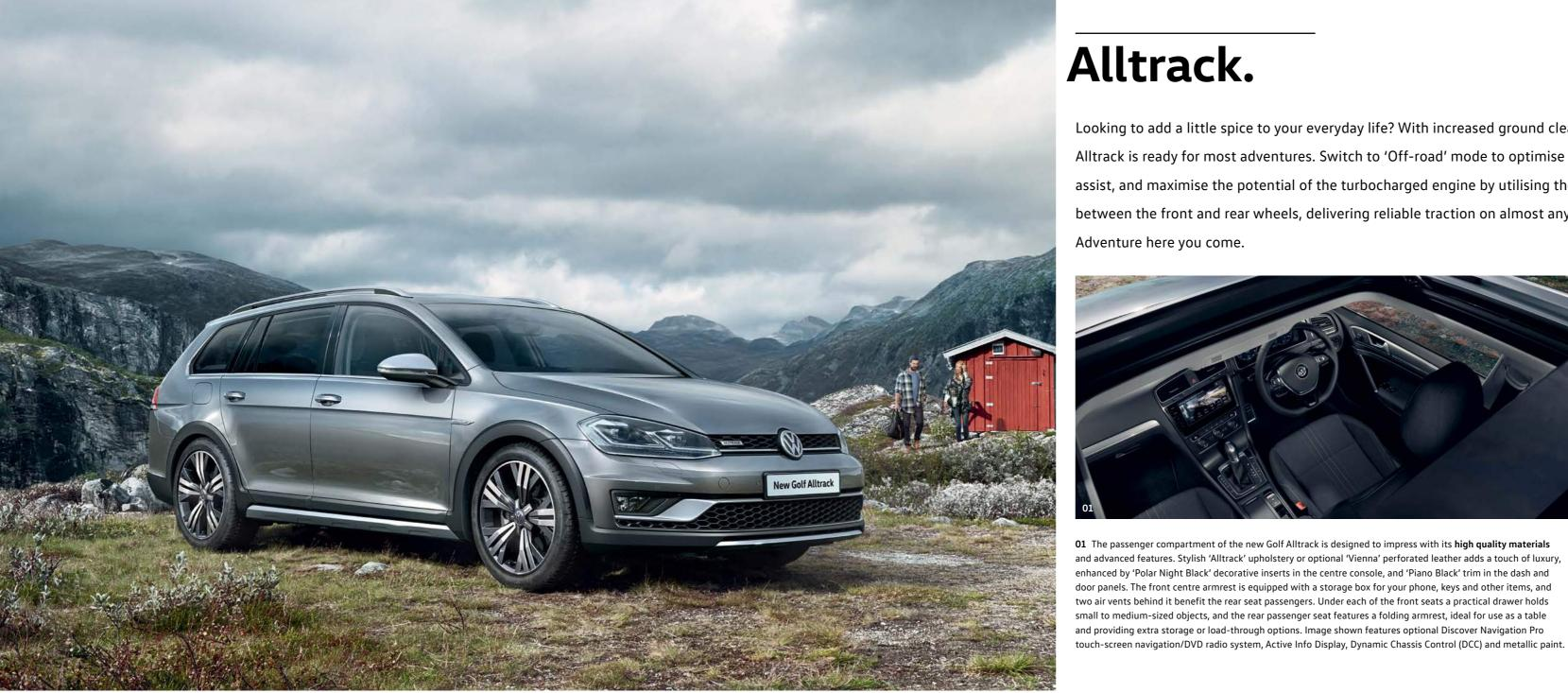
More distinctive than ever, the dynamic R-Line features the unique 'R-Line' styling pack, comprising a number of sporty exterior upgrades such as restyled bumpers, sills, spoilers, radiator grille and badging, and a luxurious interior, with front sports seats and aesthetic detail, creating the look and feel of a real sports performer.



01 Front sports seats are ergonomically designed for both comfort and style. Finished in contemporary **'R-Line' cloth in the centre section with 'San Remo' microfibre side bolsters**, and the 'R-Line' logo displayed on the seat backrests, not only do they look good, but also provide excellent lateral support when cornering, while lumbar support for the driver and front seat passenger ensures maximum comfort on every journey.

02 The '**R-Line' styling pack** includes specially designed front and rear bumpers, a redesigned radiator grille, gleaming black front air intake and side skirts, creating a powerful, athletic look, complemented by sporty 17 inch 'Singapore' alloy wheels, chrome effect trapezoid dummy exhaust tailpipe surrounds to the left and right, and unique 'R-Line' badging. A new rear roof spoiler provides additional downforce to the rear axle when accelerating.





Looking to add a little spice to your everyday life? With increased ground clearance and heavy-duty running gear, roof rails and a larger boot, the new Golf Alltrack is ready for most adventures. Switch to 'Off-road' mode to optimise traction control, enjoy smooth driving down steep inclines with hill descent assist, and maximise the potential of the turbocharged engine by utilising the paddle shift. The 4MOTION four wheel drive system transfers torque between the front and rear wheels, delivering reliable traction on almost any ground, allowing you to go off-the-beaten-track with confidence and ease.



02 The Discover Navigation touch-screen navigation/radio system with Car-Net 'Guide and Inform'¹ builds upon the impressive Composition Media system, but with additional features enabling you to easily manage not only your music, but also navigation data and a broad range of vehicle information. The system offers Volkswagen Media Control², which allows remote control of the infotainment system via a smartphone or tablet, preloaded European navigation data, 2D/3D map view which can be easily followed on the 8.0 inch colour touch-screen, three calculated route choices (Fast, Short and Eco), dynamic navigation based on TMC+, branded points of interest and Speed Limit Display³, while 3-years' Car-Net 'Guide and Inform' access makes it possible to integrate 'traffic information online' into route guidance and transfer public and personal points of interest to the navigation system. The service also includes information for fuel location and pricing, parking space availability, weather and news feeds.

¹ Car-Net 'Guide and Inform' services are accessed via a compatible mobile device. Please see www.volkswagen.co.uk for more information. The use of 'Guide and Inform' services entails exchanging large volumes of data. As such, we strongly recommend that you sign-up for a flat rate data plan with your mobile network provider. After the initial 3-year Car-Net contract, an annual subscription is chargeable for the continuation of Car-Net 'Guide and Inform' services.

² Only operable in conjunction with compatible tablets and smartphones including iPhone 5, 6 and 7. Please see www.volkswagen.co.uk to check compatibility

³ Speed Limit Display only reflects national speed limits and does not show temporary speed limit restrictions, or where permanent changes to speed limits are made in-between map updates

Make way for the GTD sports performers.

The new Golf and Golf Estate top diesel performer is here in the form of the GTD, delivering excellent performance and handling, along with dynamic new body styling and refined interiors, and equipped with a host of advanced features. Equally at home on long or short trips, it really comes into its own on the open road, delivering new levels of responsiveness and control. Power combines with economy in the new Golf GTD in one unbeatable package. GTD styling, flared sill strips and lowered sports suspension hint at its capability, while the 2.0 litre 184 PS TDI diesel engine is built to perform and designed to thrill. The new Golf GTD delivers pure driving enjoyment mile after mile.



Exterior.



01 18 inch 'Seville' alloy wheels underline the dynamic character of the new Golf GTD and Golf GTD Estate, combining with the all-LED headlights featuring dynamic curve lighting, LED daytime running lights, headlight washers and front fog lights to create a powerful exterior. Specify the GTD BlueLine model and **17 inch 'Curitiba' alloy wheels** are fitted as standard which improve drive characteristics, and also CO₂ emissions on the hatch model.

02 Illuminated door sill protectors provide an eye-catching detail as you open the door, helping to protect against scuffs and scrapes as you enter and exit your new Golf GTD.

03 The rear of the new Golf GTD and Golf GTD Estate is distinctive and dynamic, displaying restyled **LED tinted rear light clusters**, a rear roof spoiler and a 'Black' diffuser with chrome twin exhaust tailpipe, giving emphasis to the unique 'GTD' badging. On new Golf GTD Hatch models, the rear indicators feature a new **indicator sweep function** which makes your manoeuvring intentions even more noticeable to other road users, as well as being an exterior styling highlight.



Interior.



01 The new **intelligent dashboard and controls** open up the digital world, featuring an **Active Info Display** with large 12.3 inch high resolution dash display screen that shows all relevant information and can be personalised to your individual driving preference. Heated front sports seats are upholstered in 'Jacara Grey' cloth, complementing the grey stitching around the leather trimmed three-spoke multifunction steering wheel with 'GTD' logo and gear knob gaiter. Stainless steel pedals provide a sporting detail, enhanced by the black rooflining and 'Honeycomb Black' decorative inserts in the dash and door panels.






The new GTI, the rebel returns.

Cool, stylish and powerful, the Golf GTI is back, delivering exhilarating performance and pure driving pleasure. Unique exterior styling creates a powerful road presence, while sports running gear and lowered sports suspension helps hug the road, especially on corners. With its new turbocharged 2.0 litre TSI petrol engine delivering 230 PS on the GTI and 245 PS on the GTI Performance, and with plenty of driver assistance systems, the new Golf GTI is all you'd expect and more. The rebel returns.



Exterior.





01 'Parker' **18** inch alloy wheels are dynamic and stylish, with red brake callipers adding a sporting touch. Choose the GTI Performance and you get larger callipers with 'GTI' logo and brake discs, plus a mechanical limited slip diff.

02-03 The rear of the new Golf GTI is characterised by a 'Black' diffuser with new, **larger chrome exhaust tailpipes** to the left and right, a body-coloured rear roof spoiler and unique 'GTI' badging. New, tinted LED rear light clusters with indicator sweep function complete the picture, giving a distinctive look at night.





Interior shown is new Golf GTI DSG with optional 'Sports Honeycomb' Art Velours cloth and Discover Navigation Pro touch-screen navigation/DVD radio system.

The ultimate performer.

Ready to go at a moment's notice, the new Golf R delivers sheer, unadulterated power. Sports-tuned suspension and 4MOTION all-wheel drive ensure control and comfort, while the powerful 2.0 litre 310 PS TSI petrol engine delivers power exactly when and where you need it. Are you ready to go?



01-02 There's no mistaking the dynamic new Golf R, with its uniquely shaped bumpers, 'R' radiator grille with matt-chrome strip, side sills and matt-chrome effect door mirrors, enhanced by 18 inch 'Cadiz' alloy wheels with 'Black' brake callipers.



Models shown are new Golf Estate R with optional 19" 'Pretoria Black' alloy wheels, 'Gloss Black' door mirrors, Tornado Red non-metallic paint, and new Golf R with optional 19" 'Spielberg' alloy wheels and Lapiz Blue metallic signature paint.



Model shown is new Golf R with optional 19" 'Pretoria' alloy wheels and Lapiz Blue metallic signature paint.



01-02 The sleek interior includes ambient lighting, a unique 'R' instrument cluster and gear lever knob, and front sports seats upholstered with 'Race' cloth seat centre section, grey Art Velours side bolsters and embroidered 'R' logo. 'Carbon Touch' decorative inserts in the dash and door panels, a leather trimmed multifunction three-spoke steering wheel with 'R' logo and gear knob gaiter, and unique 'R' design key add to the exclusive sporty feel. Image shown features optional Discover Navigation Pro touch-screen navigation/DVD radio system.



Dynamic versus sustainable? Why not have both?

Combining GTI dynamics with e-Golf sustainability, the new Golf GTE offers the best of both worlds. When fully charged in all-electric mode, this exciting hybrid has a maximum range of up to 31 miles¹. Press the GTE button to combine the electric motor with the 1.4 litre TSI petrol engine, delivering up to an impressive 204 PS, reaching a top speed of 138mph, where the law permits.



1 The specified NEDC range can vary because of driving style, speed, use of additional electrical consuming equipment, outside temperature, number of people in car/maximum load, driving style selection (e-mode, hybrid, battery hold, battery charge or 'GTE' mode) and terrain. Please consult your Volkswagen retailer for full details or visit the Volkswagen website at www.volkswagen.co.uk

Exterior.





01 The **LED tinted rear light clusters with indicator sweep function** are elegantly integrated into the rear design, giving a distinctive look, especially at night. A rear roof spoiler, rear diffuser in 'Black' with chrome twin exhaust tailpipe and unique 'GTE' badging add real sports style.

02 The new Golf GTE and GTE Advance are equipped with **remote electrically foldable door mirrors** featuring reverse activated kerb-view adjustment on the passenger's door mirror and door mirror puddle lights which illuminate the area for added convenience at night or in poor light.





Interior shown is new Golf GTE with optional Discover Navigation Pro touch-screen navigation/DVD radio system, 'Vienna' leather upholstery and Oryx White premium signature paint.

01 Sporty, refined and understated, the luxurious interior is equipped with a unique 'GTE' instrument cluster and 'Honeycomb Black' decorative inserts in the dash and door panels creating real atmosphere at night. Front sports seats are upholstered in 'Jacara Grey' upholstery and are height and lumbar adjustable to ensure the optimum seating position. The leather trimmed three-spoke multifunction steering wheel is finished in contrast blue stitching with the 'GTE' logo and has a matching gear knob gaiter. Black rooflining and stainless steel brake and accelerator pedals complete the sporty look, with progressive steering and 2Zone electronic air conditioning adding to the driving enjoyment.

02 Specify the GTE Advance and you get the Discover Navigation touch-screen navigation/radio system with Car-Net 'Guide and Inform' which builds upon the impressive Composition Media system found in the GTE. The additional features enable you to easily manage not only your music, but also navigation data and a broad range of vehicle information. The system offers Volkswagen Media Control², which allows remote control of the infotainment system via a smartphone or tablet, preloaded European navigation data, 2D/3D map view which can be easily followed on the 8.0 inch colour touch-screen, three calculated route choices (Fast, Short and Eco), dynamic navigation based on TMC+, branded points of interest, Speed Limit Display³ and 3-years' Car-Net 'Guide and Inform' access makes it possible to integrate 'traffic information online' into route guidance and transfer public and personal points of interest to the navigation system. The service also includes

1 Car-Net 'Guide and Inform' services are accessed via a compatible mobile device. Please see www.volkswagen.co.uk for more information. The use of 'Guide and Inform' services entails exchanging large volumes of data. As such, we strongly recommend that you sign-up for a flat rate data plan with your mobile network provider. After the initial 3-year

3 Speed Limit Display only reflects national speed limits and does not show temporary speed limit restrictions, or where permanent changes to speed limits are made in-between map updates.



Interior shown is new Golf R-Line with optional Discover Navigation Pro touch-screen navigation/DVD radio system, climate control – 2Zone electronic air conditioning and metallic paint.

Infotainment.

The new Golf and Golf Estate incorporate the latest generation infotainment systems, providing new levels of connectivity and intuitive operation, utilising touch-screens, voice control, phone operation and, for the first time ever, gesture control.



01–02 Innovative gesture control enables you to operate the optional Discover Navigation Pro touch-screen navigation/DVD radio system with the greatest of ease. Using a simple sideways swiping gesture, you can scroll through the main menu, change radio stations, flip through the playlist or browse through your picture viewer or albums in the media library. Successful swipes are confirmed by a sound effect that can be deactivated if you wish. Optional on SE Navigation models and above. Images shown feature optional Discover Navigation Pro touch-screen navigation/DVD radio system.

03 The **wireless smartphone charger** allows Android smartphone charging without the use of cables. The storage compartment in the front centre console contains a wireless charging pad that you place your phone on top of to charge. The advantage of wireless charging is that it's quicker and easier, as you don't have to plug and unplug each time and, it also looks neater without any trailing cables. Non-Qi-compatible smartphones can be retrofitted with a cover or wireless charging module to allow operation. Please see www.qi-wireless-charging.net for full details. Optional on all models.





1 Devices must be Bluetooth HFP (Hands Free Profile) compatible, please contact your authorised Volkswagen retailer for specific phone compatibility

2 Speed Limit Display only reflects national speed limits and does not show temporary speed limit restrictions, or where permanent changes to speed limits are made in-between map updates.

3 Car-Net 'Guide and Inform' and 'Guide and Inform Plus' services are accessed via a compatible mobile device. Please see www.volkswagen.co.uk for more information. The use of 'Guide and Inform' services entails exchanging large volumes of data. As such, we strongly recommend that you sign-up for a flat rate data plan with your mobile network provider. After the initial 3-year Car-Net contract, an annual subscription is chargeable for the continuation of Car-Net 'Guide and Inform' services.

4 Only operable in conjunction with compatible tablets and smartphones including iPhone 5, 6 and 7. Please see www.volkswagen.co.uk to check compatibility.

01 The **Composition Media radio system** is equipped with an 8.0 inch colour touch-screen, DAB digital radio receiver, Multi Device Interface (MDI), single CD player, SD card reader and USB connection. It allows music playback from MP3, WMA and AAC files, simultaneous pairing of two compatible mobile devices, SMS functionality (when stationary and on compatible Android smartphones only), Bluetooth telephone and audio functionality¹, and provides driver tips and journey analysis via the 'Think Blue. Trainer.' Eight speakers, situated to the front and rear, deliver 4 x 20 watt output. Standard on S, SE, and GTE models.

02 The Discover Navigation touch-screen navigation/radio system adds navigational functionality to the 'Composition Media' system, providing dynamic navigation based on TMC+, branded points of interest, preloaded European navigation data, Speed Limit Display² and three routes (Fast, Short and Eco), and 2D/3D map view. It comes with 3-years' Car Net 'Guide and Inform'3, providing online access to such information as traffic, fuel pricing, parking space availability, weather and news feeds; and includes online navigation software updates, enabling you to download the latest map data. The system also offers Volkswagen Media Control⁴, which allows remote control of the infotainment system via a smartphone or tablet. Standard on SE Navigation, GT, R-Line, GTE Advance, GTD, GTD BlueLine, GTI, GTI Performance and R and optional on S and GTE.

03 The 'Dynaudio Excite' soundpack produces phenomenal sound, delivering 400 watt output via an 8-channel digital amplifier and eight speakers located around the cabin. The Digital Signal Processor (DSP) maximises the sound from each speaker, ensuring every seat is in the optimum listening position. Optional on SE, SE Navigation, GT, R-Line, GTD, GTD BlueLine, GTI, GTI Performance and R models.

04 The Discover Navigation Pro touch-screen navigation/DVD radio system features a glass-covered 9.2 inch colour touch-screen for navigation, DVD, CD and radio functions. It responds to spoken voice commands for navigation and telephone functions, and also features gesture control for use with various different menus, responding to a sideways swiping gesture and confirming a successful swipe with a sound effect, which can be deactivated if required. Building on the Composition Media specification, it is equipped with a 64 GB SSD hard drive, The system offers Volkswagen Media Control⁴, allowing remote control of the infotainment system via a smartphone or tablet, preloaded European navigation data, 3D map view, three calculated routes (Fast, Short and Eco), dynamic navigation based on TMC+, branded points of interest, Speed Limit Display², photo display from JPEG and PNG files and two SD card readers. It comes with 3-years' Car Net 'Guide and Inform Plus'³, providing online access to such information as traffic, fuel pricing, parking space availability, weather and news feeds; and includes online navigation software updates, enabling you to download the latest map data. Optional on SE Navigation models and above.





Interior shown is new Golf GT with optional Discover Navigation Pro touch-screen navigation/DVD radio system.



Connectivity.

Volkswagen provide on-line services in your new Golf via Car-Net, giving you a wealth of practical services and apps to help simplify your everyday life on the road and helping to make it a more enjoyable and exciting experience.



O1 Car-Net 'Guide and Inform'¹ gives you online access to a wide range of useful information, such as weather, exciting destinations in your surrounding area, nearby parking spaces or the next filling station. You can also receive the latest traffic information with recommendations for avoiding congestion or news and weather feeds from the Internet. Car-Net 'Guide and Inform' is standard on the Discover Navigation touch-screen navigation/radio system. Standard on SE Navigation, GT, R-Line, GTE Advance, GTD, GTD BlueLine, GTI, GTI Performance and R, and optional on S and GTE. Image shown features optional Discover Navigation Pro touch-screen navigation/DVD radio system.

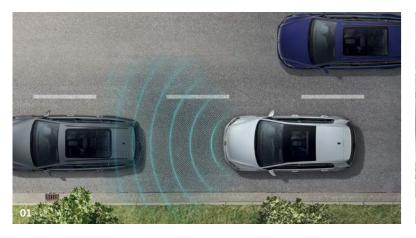
02 Car-Net 'App-Connect'² allows your Golf to connect with current Apple and Android smartphones through three innovative technologies: Apple 'CarPlay', Google 'Android Auto' and 'MirrorLink'[™]. This enables you to 'mirror' your smartphone's most important functions, such as phone contacts, news and music, on the touch-screen of your infotainment system, enabling you to operate them simply and safely during your journey. Please note, there is usage of only certified apps while driving. Optional on S and standard on all other models. Image shown features optional Discover Navigation Pro touch-screen navigation/DVD radio system

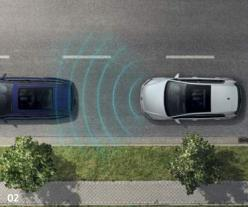
1 Car-Net 'Guide and Inform' and 'Guide and Inform Plus' services are accessed via a compatible mobile device. Please see www.volkswagen.co.uk for more information. The use of 'Guide and Inform' services entails exchanging large volumes of data. As such, we strongly recommend that you sign-up for a flat rate data plan with your mobile network provider. After the initial 3-year Car-Net contract, an annual subscription is chargeable for the continuation of Car-Net 'Guide and Inform' services.

2 Only operable in conjunction with compatible smartphones including iPhone 5, 6 and 7. Please see www.volkswagen.co.uk to check smartphone compatibility.

Driver's assistance systems.

Intelligent driver assistance systems ensure greater comfort and convenience on your journey, and can help you to overcome or avoid potentially critical situations.









01 Traffic Jam Assist is a camera and radar sensor controlled warning system that helps you keep your distance in congested traffic and avoid a typical congestion type collision. Should your vehicle drift out of lane, the system accelerates, brakes and steers as appropriate, as long as it detects the driver's hands on the wheel. Optional on SE Navigation models and above as part of one of the Lane Assist Plus options on 5-door DSG models only.

02 Adaptive Cruise Control (ACC) including Front Assist radar sensor controlled distance monitoring system, City emergency braking system, cruise control and speed limiter, offers you intelligent control of your driving speed by automatically adjusting acceleration and braking. Whether around town or on the motorway, the system will adjust your speed to that of the vehicle in front, keep your specified distance, warn if you are approaching too fast and, in an emergency situation, generate enough braking force to try to reduce the severity of a collision or possibly even prevent the collision entirely. Standard on SE models and above. Front Assist, the radar sensor controlled distance monitoring system is standard when choosing S models.

03 Predictive Pedestrian Protection features a camera and radar sensor controlled warning system. This alerts you should it detect any pedestrians at the edge of the road or on the carriageway, via acoustic and optical signals as well as a gentle jolt of the brakes. Standard on all models.

04 Trailer Assist including Park Assist helps you reverse a trailer or caravan with a weight of up to 1,800 kg into a parking bay or entrance from the street. To operate, simply engage reverse gear and activate the system via a push button. The driving angle and possible driving angles are displayed on the instrument cluster. All the driver has to do is operate the accelerator pedal and brake, while the system automatically controls the direction of the car, using the joystick (mirror adjustment switch) to move the trailer backwards into the required position. Optional on SE, SE Navigation, GT, R-Line, GTE, GTE Advance, GTD, GTD BlueLine, GTI and GTI Performance models. Must be ordered in conjunction with optional towbar – swivelling.

1 When the navigation map is displayed in the Active Info Display in conjunction with the Discover Navigation system, the navigation map cannot be displayed on the Discover Navigation's 8.0" infotainment touch-screeen.



05 The Active Info Display is a fully configurable, interactive 12.3 inch TFT display which replaces the standard analogue instrument cluster, displaying vehicle data and information on your dashboard. Five different modes allow you to customise the screen, with large or small dials as you prefer, and a number of items displayed behind them. When used in navigation mode, in conjunction with the Discover Navigation¹ or Discover Navigation Pro systems, you can move the speedometer and rev counter to the edge of the display, creating more space for the navigational map. If you wish, you can include driving, navigation and assistance functions within the graphics of the speedometer. As the Active Info Display is linked to all other assistance systems in the vehicle, any data shown in the centre console of the infotainment system, such as phone numbers or your music's compatible cover art, can also be displayed on the dash, conveniently placed directly within the driver's optimum field of vision. Standard on GTE, GTE Advance, GTD, GTD BlueLine, GTI, GTI Performance and R models, and optional on all other models.

Interior shown is new Golf GTI DSG.

Wheels – standard.

01 6J x 15" **steel wheels** with 195/65 R15 tyres and full size wheel trims. 02 'Linas' 6¹/₂J x 16" alloy wheels with 205/55 R16 tyres and anti-theft wheel bolts. 03 'Dijon' 7J x 17" alloy wheels with 225/45 R17 tyres and anti-theft wheel bolts. 04 'Singapore' 7J x 17" alloy wheels with 225/45 R17 tyres and anti-theft wheel bolts. **05 'Seville'** 7½J x 18" alloy wheels with 225/40 R18 tyres and anti-theft wheel bolts. 06 'Curitiba' 7½J x 17" alloy wheels with 225/45 R17 tyres and anti-theft wheel bolts. 07 'Parker' 7½J x 18" alloy wheels with 225/40 R18 tyres and anti-theft wheel bolts. **08 'Cadiz'** 7½J x 18" alloy wheels with 225/40 R18 tyres and anti-theft wheel bolts. 09 'Rio De Janeiro' 7½J x 17" alloy wheels with 225/45 R17 tyres and anti-theft wheel bolts. 10 'Marseille' 7½J x 18" alloy wheels with 225/40 R18 tyres and anti-theft wheel bolts. 11 'Valley' 6½J x 17" alloy wheels with 205/55 R17 tyres and anti-theft wheel bolts.

Standard Optional Golf | GO Golf Estate | GE S | S SE and SE Navigation | SE GT | GT R-Line | RL GTD | GTD GTD BlueLine | GTD BL GTI and GTI Performance | GTI R | R GTE | GTE GTE Advance | GTE A Alltrack | AT





GO, GE S

GO, GE SE

03 'Dijon' GO, GE GT



08 'Cadiz'





GO RL



GO, GE GTD



GO, GE GTD BL





GO GTE





GO GTE A



Alloy wheels - optional.



GO, GE 🔽



GO, GE SE GT



GO, GE SE GT

03 'Madrid' GO, GE <u>SE</u> <u>GT</u>



GO GT RL GE GT

O1 'Lyon' 6J x 15" alloy wheels with 195/65 R15 tyres and anti-theft wheel bolts.
O2 'Karlskoga' 7J x 17" alloy wheels with 225/45 R17 tyres and anti-theft wheel bolts.
O3 'Madrid' 7J x 17" alloy wheels with 225/45 R17 tyres and anti-theft wheel bolts.
O4 'Madrid Blue' 7J x 17" alloy wheels with 225/45 R17 tyres and anti-theft wheel bolts.
O5 'Jurva' 7½ J x 18" alloy wheels with 225/40 R18 tyres and anti-theft wheel bolts.
O6 'Marseille' 7½ J x 18" alloy wheels with 225/40 R18 tyres and anti-theft wheel bolts.

07 'Sebring' 7¹/₂J x 18" alloy wheels with 225/40 R18 tyres and anti-theft wheel bolts.

Standard Optional Golf | GO Golf Estate | GE S | S SE and SE Navigation | SE GT | GT R-Line | RL GTD | GTD GTD BlueLine | GTD BL GTI and GTI Performance | GTI R | R GTE | GTE Alltrack | AT

Images shown feature optional non-metallic and metallic paint. Please note, the addition of larger optional wheels may result in a higher CO₂ emission figure and change in VED band, and subsequently an increase in the Manufacturer's Recommended 'On the road' Retail price. Please see pages 78-81 for full details.





GO RL



Alloy wheels - optional (continued).





GO GTD

GO GTD

GO GTI



GO GTI

13 'Pretoria' GO, GE 🛛 R

08 'Brescia' 7½J x 19" alloy wheels with 225/35 R19 tyres and anti-theft wheel bolts.

09 'Santiago' 7½J x 19" alloy wheels with 225/35 R19 tyres and anti-theft wheel bolts.

10 'Seville Dark Graphite' 7½J x 18" alloy wheels with red pinstripe, 225/40 R18 tyres and anti-theft wheel bolts.

11 'Brescia' 7½J x 19" alloy wheels with 225/35 R19 tyres and anti-theft wheel bolts.

12 'Santiago' 7½J x 19" alloy wheels with 225/35 R19 tyres and anti-theft wheel bolts.

13 'Pretoria' 8J x 19" alloy wheels with 235/35 R19 tyres and anti-theft wheel bolts.

14 'Pretoria Black' 8J x 19" alloy wheels with 235/35 R19 tyres and anti-theft wheel bolts.


15 'Spielberg' 8J x 19" alloy wheels with 235/35 R19 tyres and anti-theft wheel bolts.

16 'Kalamata' 7½J x 18" alloy wheels with 225/45 R18 tyres and anti-theft wheel bolts.

Standard Optional Golf | GO Golf Estate | GE S | S SE and SE Navigation | SE GT | GT R-Line | RL GTD | GTD GTD BlueLine | GTD BL GTI and GTI Performance | GTI R | R GTE | GTE Alltrack | AT

Images shown feature optional non-metallic and metallic paint. Please note, the addition of larger optional wheels may result in a higher CO₂ emission figure and change in VED band, and subsequently an increase in the Manufacturer's Recommended 'On the road' Retail price. Please see pages 78-81 for full details.






GO GTI



14 'Pretoria Black'

GO, GE 🛛 R



GE A



GO, GE R

Paint.

01 Pure White Non-Metallic 0Q

02 Urano Grey Non-Metallic 5K

03 Tornado Red Non-Metallic G2

04 Black Rubin Non-Metallic V5

05 Turmeric Yellow Metallic 6T

06 Isaac Blue Metallic 8P

07 Peacock Green Metallic 8U

08 Atlantic Blue Metallic H7

09 Tungsten Silver Metallic K5

10 White Silver Metallic K8

11 Indium Grey Metallic X3

12 Lapiz Blue Metallic Signature L9

13 Deep Black Pearl Effect 2T

14 Oryx White Premium Signature OR

Standard Optional

Golf | GO Golf Estate | GE S | S SE and SE Navigation | SE GT | GT R-Line | RL GTD and GTD BlueLine | GTD GTI and GTI Performance | GTI R | R GTE and GTE Advance | GTE Alltrack | AT

Please note: Colour range is reproduced for illustration purposes only. Actual on-car colours may vary from those shown, as screen technology does allow exact reproduction of the paint colours. Please note that some colours shown are not available on certain trims. Please see key for available paint finishes. Images shown include optional equipment. Image 02 is new e-Golf.



GO S SE GT RL GTD GTI R GTE GE S SE GT GTD R AT



GO S SE GT RL GE S SE GT AT



GO S SE GT GTD GTI GTE GE S SE GT GID AT





GO S SE GT RL GTD GTI R GE S SE GT GTD R AT



GO S SE GT RL R GE S SE GT R

GO GTD GTI GTE GE GTD



10





GO S SE GT RL GTD GTI R GTE GE S SE GT GTD R



GO S SE GT GE S SE GT AT



GO S SE GT GTD GTI GTE GE S SE GT GTD AT



GO S SE GT RL GTD GTI R GTE GE S SE GT GTD R AT



GO S SE GT RL GTD GTI R GTE GE S SE GT GTD R AT





GO S SE GT RL GTD GTI R GTE GE S SE GT GTD R AT



GE SE GT GTD R AT

GE R

Upholstery.

Standard on S models 01 'Bella' cloth Titan Black TW

Standard on SE and SE Navigation models 02 'Zoom' cloth Titan Black TW 03 'Zoom' cloth Shetland XW

Standard on GT models 04 Art Velours seat centre section with 'Global' cloth side bolsters Titan Black/Quartz TW 05 Art Velours seat centre section with 'Global' cloth side bolsters Shetland/Shetland XW

Standard on R-Line models 06 'R-Line' cloth seat centre section with 'San Remo' microfibre side bolsters Titan Black TW

Standard on GTD and GTD BlueLine models 07 'Jacara Grey' cloth Titan Black TW

Standard on GTI and GTI Performance models 08 'Jacara Red' cloth Titan Black/Red TW

Standard on R models 09 'Race' cloth seat centre section with grey Art Velours side bolsters Titan Black TW

Standard on GTE and GTE Advance models 10 'Jacara Blue' cloth Titan Black/Blue TW

Standard on Alltrack models 11 'Alltrack' cloth seat centre section with Alcantara side bolsters Titan Black TW

Standard Optional Golf | GO Golf Estate | GE S | S SE and SE Navigation | SE GT | GT R-Line | RL GTD and GTD BlueLine | GTD GTI and GTI Performance | GTI R | R GTE and GTE Advance | GTE Alltrack | AT

Optional on SE and GT models 12 'Vienna' perforated leather* Black TW 13 'Vienna' perforated leather* Pure Grey UW 14 'Vienna' perforated leather* Shetland XW


Optional on Alltrack models 15 'Vienna' perforated leather* Black TW 16 'Vienna' perforated leather* Pure Grey UW


Optional on R-Line, GTD, GTD BlueLine, GTI, GTI Performance, R, GTE and GTE Advance models 17 'Vienna' perforated leather* Black TW

Optional on GTD, GTD BlueLine, GTE and GTE Advance models 18 'Sports Honeycomb' Art Velours cloth Black/Flint Grey TW

Optional on GTI and GTI Performance models 19 'Sports Honeycomb' Art Velours cloth Black/Red TW

Optional on R models 20 'Carbon/Nappa' leather* Black TW 21 'Carbon/Nappa' leather* Grey IB






GO, GE SE






GO GTI





GO, GE SE GT



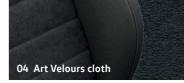


GO GTI


GO, GE R







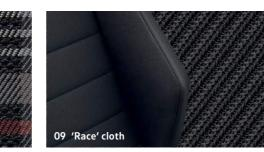
GO, GE GT



GO, GE GT




GO RL



GO, GE R




GO GIE







GO, GE SE GT



GE AT









GO, GE 🛛 R

* Some parts of leather interior will contain artificial leather. Please note: Swatches reproduced for illustration purposes only. Actual upholstery colours may vary from those shown, as screen technology does not allow exact reproduction of the upholstery colours.

							61		R		K5			re*		
Upholstery – Golf.	¥	Dashboard	Pure White 0Q Non-Metallic* ¹	Urano Grey 5K Non-Metallic	Tornado Red G2 Non-Metallic*	Black Rubin V5 Non-Metallic*2	Turmeric Yellow (Metallic*	lsaac Blue 8P Metallic*	ock Green 8U Ilic*	Atlantic Blue H7 Metallic*	Tungsten Silver K5 Metallic*	White Silver K8 Metallic*	Indium Grey X3 Metallic*	Lapiz Blue L9 Metallic Signature*	Deep Black 2T Pearl Effect*	Oryx White OR Premium Signature*
	Carpet	Dash	Pure Non-	Uran Non-	Torna Non-	Black Non-	Turm Meta	lsaac Meta	Peacock (Metallic*	Atlan Meta	Tung: Meta	Whit. Meta	Indiu Meta	Lapiz Meta	Deep Pearl	Oryx Prem Signa
'Bella' cloth Standard on S			_	-		_			_	_		_			_	
Titan Black (TW)	Black	Titan Black/Titan Black	•	•	•	•	•	-	•	•	•	•	•	-	•	-
'Zoom' cloth Standard on SE and SE Navigation models	Dia ale	Tites Disch (Tites Disch	•	•	•	•	•		•	•	•	•	•		•	•
Titan Black (TW) Shetland (XW)	Black Black	Titan Black/Titan Black Titan Black/Shetland	•			•	•	-	•		•	•	•	-		•
	Didek	Than block she dana	•		-	•	•		-		•	-	•		-	•
Art Velours seat centre section with 'Global' cloth side bolsters Standard on GT models Titan Black/Quartz (TW)	Black	Titan Black/Titan Black	•	•	•	•	•	_	•	•	•	•	•	_	•	•
Shetland/Shetland (XW)	Black	Titan Black/Shetland	•	•	•	•	•	-	•	•	•	•	•	-	•	•
'R-Line' cloth seat centre section with 'San Remo' microfibre side bolsters Standard on R-Line models Titan Black (TW)	Black	Titan Black/Titan Black	•			_		_	_		_	•			•	•
	Didek	Han block Han block	•		-		•			-		-	•		-	•
'Jacara Grey' cloth Standard on GTD and GTD BlueLine models Titan Black (TW)	Black	Titan Black/Titan Black	•	-	•	•	-	•	-	•	•	•	•	-	•	•
'Jacara Red' cloth Standard on GTI and GTI Performance models Titan Black/Red (TW)	Black	Titan Black/Titan Black	•	-	•	•	_	•	_	•	•	•	•	-	•	•
'Race' cloth seat centre section with grey Art Velours side bolsters Standard on R models Titan Black (TW)	Black	Titan Black/Titan Black	•	_	•	-	•	-	_	•	_	•	•	•	•	•
'Jacara Blue' cloth Standard on GTE and GTE Advance models																
Titan Black/Blue (TW)	Black	Titan Black/Titan Black	•	-	-	•	-	•	-	•	•	•	•	-	•	•
'Vienna' perforated leather*† Optional on SE, SE Navigation and GT models	Dia al-	Tites Disch/Tites Disch	0	0	0	0	\sim		0	0	0	0	\sim		0	0
Black (TW) Shetland (XW)	Black Black	Titan Black/Titan Black Titan Black/Shetland	0	0	0	0	0	-	0	0	0	0	0	-	0	0
Pure Grey (UW)	Black	Titan Black/Titan Black	0	0	0	0	0	_	0	0	0	0	0	_	0	0
'Vienna' perforated leather*† Optional on R-Line models																
Black (TW)	Black	Titan Black/Titan Black	0	0	0	-	0	-	-	0	-	0	0	-	0	0
'Vienna' perforated leather ^{*†} Optional on GTD, GTD BlueLine, GTI and GTI Performance models Black (TW)	Black	Titan Black/Titan Black	0	-	0	0	-	0	-	0	0	0	0	-	0	0
'Vienna' perforated leather ^{*†} Optional on GTE and GTE Advance models Black (TW)	Black	Titan Black/Titan Black	0	_	_	0	_	0	_	0	0	0	0	-	0	0
'Vienna' perforated leather*† Optional on R models	Didek		0			0		0			0					
Black (TW)	Black	Titan Black/Titan Black	0	-	0	-	0	-	-	0	-	0	0	0	0	0
'Sports Honeycomb' Art Velours cloth Optional on GTD and GTD BlueLine models Black/Flint Grey (TW)	Black	Titan Black/Titan Black	0	-	0	0	-	0	-	0	0	0	0	-	0	0
'Sports Honeycomb' Art Velours cloth Optional on GTE and GTE Advance models Black/Flint Grey (TW)	Black	Titan Black/Titan Black	0	-	-	0	-	0	-	0	0	0	0	-	0	0
'Sports Honeycomb' Art Velours cloth Optional on GTI and GTI Performance models Black/Red (TW)	Black	Titan Black/Titan Black	0		0	0		0				0	0			0
	DIGCK	IIIdii DidCK/ IITƏN BIƏCK	0	-	0	U	-	0	-	0	0	0	0	-	0	0
'Carbon/Nappa' leather*† Optional on R models																
Black (TW)	Black	Titan Black/Titan Black	0	-	0	_	0	_	-	0	_	0	0	0	0	0



Pure White, Tornado Red and Black Rubin non-metallic, metallic, metallic signature, pearl effect, premium signature paints and leather upholstery are optional at extra cost.
 Some parts of leather interior will contain artificial leather.
 Standard.
 Optional at extra cost.
 Not available.
 Pure White non-metallic paint is non-chargeable on R models.
 Black Rubin non-metallic paint is non-chargeable on R models.
 Black Rubin non-metallic paint is non-chargeable on R models.



Upholstery – Golf Estate.			<i>α</i> ∓	¥	* 62	/5 *2	ow 6T		n 8U	H7	er K5	8	8	ature*	F	R nature*
	Carpet	Dashboard	Pure White 0Q Non-Metallic*1	Urano Grey 5K Non-Metallic	Tornado Red G2 Non-Metallic*	Black Rubin V5 Non-Metallic*²	Turmeric Yellow 6 Metallic*	lsaac Blue 8P Metallic*	Peacock Green Metallic*	Atlantic Blue H7 Metallic*	Tungsten Silver K5 Metallic*	White Silver K8 Metallic*	Indium Grey X3 Metallic*	Lapiz Blue L9 Metallic Signat	Deep Black 2T Pearl Effect*	Oryx White OR Premium Signature [*]
'Bella' cloth Standard on S Titan Black (TW)	Black	Titan Black/Titan Black	•	•	•	•	٠	-	•	•	•	•	•	-	•	-
'Zoom' cloth Standard on SE and SE Navigation models Titan Black (TW)	Black	Titan Black/Titan Black	•	•	•	•	•	_	•	•	•	•	•	-	•	•
Shetland (XW)	Black	Titan Black/Shetland	•	•	•	•	•	-	•	•	•	•	•	-	•	•
Art Velours seat centre section with 'Global' cloth side bolsters Standard on GT models Titan Black/Quartz (TW)	Black	Titan Black/Titan Black	•	•	•	•	•	_	•	•	•	•	•	_	•	•
Shetland/Shetland (XW)	Black	Titan Black/Shetland	•	•	•	•	•	-	•	•	•	•	•	-	•	•
'Jacara Grey' cloth Standard on GTD and GTD BlueLine models Titan Black (TW)	Black	Titan Black/Titan Black	•	-	•	•	-	•	-	•	•	•	•	-	•	•
'Race' cloth seat centre section with grey Art Velours side bolsters Standard on R models Titan Black (TW)	Black	Titan Black/Titan Black	•	_	•	_	•	_	_	•	-	•	•	•	•	•
	Black	Titan Black/Titan Black	•	•	•	•	-	-	•	-	•	•	•	-	•	•
'Vienna' perforated leather*† Optional on SE, SE Navigation and GT models Black (TW)	Black	Titan Black/Titan Black	0	0	0	0	0	_	0	0	0	0	0	_	0	0
Shetland (XW)	Black	Titan Black/Shetland	0	0	0	0	0	_	0	0	0	0	0	-	0	0
Pure Grey (UW)	Black	Titan Black/Titan Black	0	0	0	0	0	-	0	0	0	0	0	-	0	0
······································	Black	Titan Black/Titan Black	0	_	0	0	_	0	-	0	0	0	0	_	0	0
- 'Vienna' perforated leather ^{*†} Optional on R models Black (TW)	Black	Titan Black/Titan Black	0	_	0	_	0	_	-	0	_	0	0	0	0	0
'Vienna' perforated leather*† Optional on Alltrack models Black (TW)	Black	Titan Black/Titan Black	0	0	0	0	_	-	0	-	0	0	0	_	0	0
Pure Grey (UW)	Black	Titan Black/Titan Black	0	0	0	0	-	-	0	-	0	0	0	-	0	0
'Sports Honeycomb' Art Velours cloth Optional on GTD and GTD BlueLine models Black/Flint Grey (TW)	Black	Titan Black/Titan Black	0	_	0	0	_	0	_	0	0	0	0	_	0	0
'Carbon/Nappa' leather*† Optional on R models																
Black (TW)	Black	Titan Black/Titan Black	0	-	0	-	0	-	-	0	-	0	0	0	0	0
Grey (IB)	Black	Titan Black/Titan Black	0	-	0	-	-	-	-	0	-	0	0	0	0	0

Upholstery – Golf Estate.		-	e 0Q Illic*1	iy 5K Illic	ed G2 Illic*	in V5 Illic* ²	fellow 6T	8P	ireen 8U	Blue H7 *	Silver K5	rer K8	ey X3	: L9 ignature*	Black 2T Effect*	Oryx White OR Premium Signature*
	Carpet	Dashboard	Pure White 0Q Non-Metallic*1	Urano Grey 5K Non-Metallic	Tornado Red G2 Non-Metallic*	Black Rubin V5 Non-Metallic* ²	Turmeric Yellow (Metallic*	lsaac Blue 8P Metallic*	Peacock Gr Metallic*	Atlantic B Metallic*	Tungsten Silver K Metallic*	White Silver K8 Metallic*	Indium Grey X3 Metallic*	Lapiz Blue L9 Metallic Signature*	Deep Blac Pearl Effe	Oryx Whit Premium (
'Bella' cloth Standard on S Titan Black (TW)	Black	Titan Black/Titan Black	•	•	•	•	•	-	•	•	•	•	•	-	•	-
'Zoom' cloth Standard on SE and SE Navigation models Titan Black (TW)	Black	Titan Black/Titan Black	•	•	•	•	•	-	•	•	•	•	•	-	•	•
Shetland (XW)	Black	Titan Black/Shetland	•	•	•	•	•	-	٠	٠	•	•	•	-	•	•
Art Velours seat centre section with 'Global' cloth side bolsters Standard on GT models Titan Black/Quartz (TW)	Black	Titan Black/Titan Black	•	•	•	•	•	-	•	•	•	•	•	-	•	•
Shetland/Shetland (XW)	Black	Titan Black/Shetland	•	•	•	•	•	-	•	•	•	•	•	-	•	•
'Jacara Grey' cloth Standard on GTD and GTD BlueLine models Titan Black (TW)	Black	Titan Black/Titan Black	•	-	•	•	-	•	-	•	•	•	•	-	•	•
'Race' cloth seat centre section with grey Art Velours side bolsters Standard on R models Titan Black (TW)	Black	Titan Black/Titan Black	•	_	•	_	•	_	_	•	_	•	•	•	•	•
'Alltrack' cloth seat centre section with Alcantara side bolsters Standard on Alltrack models Titan Black (TW)	Black	Titan Black/Titan Black	•	•	•	•	-	-	•	-	•	•	•	-	•	•
'Vienna' perforated leather*† Optional on SE, SE Navigation and GT models Black (TW)	Black	Titan Black/Titan Black	0	0	0	0	0	_	0	0	0	0	0	_	0	0
Shetland (XW)	Black	Titan Black/Shetland	0	0	0	0	0	-	0	0	0	0	0	_	0	0
Pure Grey (UW)	Black	Titan Black/Titan Black	0	0	0	0	0	-	0	0	0	0	0	-	0	0
'Vienna' perforated leather*† Optional on GTD and GTD BlueLine models Black (TW)	Black	Titan Black/Titan Black	0	-	0	0	-	0	-	0	0	0	0	-	0	0
'Vienna' perforated leather*† Optional on R models Black (TW)	Black	Titan Black/Titan Black	0	-	0	_	0	_	-	0	_	0	0	0	0	0
'Vienna' perforated leather*† Optional on Alltrack models Black (TW)	Black	Titan Black/Titan Black	0	0	0	0	_	_	0	_	0	0	0	_	0	0
Pure Grey (UW)	Black	Titan Black/Titan Black	0	0	0	0	-	-	0	-	0	0	0	-	0	0
'Sports Honeycomb' Art Velours cloth Optional on GTD and GTD BlueLine models Black/Flint Grey (TW)	Black	Titan Black/Titan Black	0	_	0	0	_	0	_	0	0	0	0	_	0	0
	DIGCK					~										
'Carbon/Nappa' leather*i Optional on R models Black (TW)	Black	Titan Black/Titan Black	0	_	0	-	0	-	_	0	_	0	0	0	0	0
Grey (IB)	Black	Titan Black/Titan Black	0	-	0	-	-	-	-	0	-	0	0	0	0	0

Pure White, Tornado Red and Black Rubin non-metallic, metallic, metallic signature, pearl effect, premium signature paints and leather upholstery are optional at extra cost.
 Some parts of leather interior will contain artificial leather.
 Standard. O Optional at extra cost.
 Not available.
 Pure White non-metallic paint is non-chargeable on R models.
 Black Rubin non-metallic paint is non-chargeable on R models.

There's a Volkswagen for all of us.

Nippy city run around? Luxurious executive saloon? Open-top cruiser? Whatever it is you're looking for, we probably have it. From the iconic Beetle and Golf GTI to the compact up!, there's a Volkswagen for everyone.

If you're thinking you might like to try a different Volkswagen, there are over 20 models in our range, so there's bound to be at least one that catches your eye.





Sporty

Golf: As exciting to drive as it is to look at. Style, performance and power.

You will also find our sporty gene in the iconic Golf GTD, Golf GTI and Golf R.

Spacious family cars

Sharan: The ultimate in convenience with sliding rear doors, and enough space for the whole family. And their luggage. And the dogs.

If it's space you're after, then you might also like to consider the Tiguan, Golf SV, Golf Estate, Touran and Passat Estate.



Style

Beetle: The original icon. And still the most unique way to make a fashion statement.

For more fun with the top down, why not consider the Beetle Cabriolet.

To see these models and configure your ideal Volkswagen, visit: www.volkswagen.co.uk



City run around

up!: The ideal city car. Fun, easy to manoeuvre and surprisingly spacious, with that trademark Volkswagen solidity.

If you're looking for something slightly more spacious, then why not consider the up!'s bigger sibling, the Polo. City run around practicality with more versatility and even more space can be found on the iconic Golf.



Executive

Volkswagen Passat: Perfectly turned out high-tech, executive luxury. A contemporary, stylish and innovative Saloon – winner of 'European Car of the Year 2015'.

All the luxury you need can also be found in the Jetta, as well as the spacious, stylish and practical Passat Estate.



4x4

Touareg: The SUV just got smarter. True four by four capability off-road, and smooth, luxurious and powerful when on it, with four wheel drive technology, '4MOTION' as standard.

Go everywhere, do anything in our four wheel drive alternatives: Golf Alltrack, Tiguan and Passat and Passat Estate 4MOTION models.

Technical specification – Golf – petrol.

Engine	S 1.0 ltr TSI 85 PS	SE, SE Navigation 1.0 ltr TSI 110 PS	S, SE, SE Navigation 1.4 ltr TSI 125 PS	SE, SE Navigation 1.5 ltr TSI EVO 130 PS	GT, R-Line 1.5 ltr TSI EVO 150 PS	GTI 2.0 ltr TSI 230 PS	Optional at extra cost GTI Performance pack 2.0 ltr TSI 245 PS		Performance	S 1.0 ltr TSI 85 PS	SE, SE Navigation 1.0 ltr TSI 110 PS	S, SE, SE Navigation 1.4 ltr TSI 125 PS	SE, SE Navigation 1.5 ltr TSI EVO 130 PS	GT, R-Line 1.5 ltr TSI EVO 150 PS	GTI 2.0 ltr TSI 230 PS	Optional at extra cost GTI Performance pack 2.0 ltr TSI 245 PS	
Engine type	3 cylinder petrol	3 cylinder petrol	4 cylinder petrol	4 cylinder petrol	4 cylinder petrol	4 cylinder petrol	4 cylinder petrol	4 cylinder petrol	Top speed, mph (km/h),								
Cubic capacity, ltrs/cc	1.0/999	1.0/999	1.4/1395	1.5/1498	1.5/1498	2.0/1984	2.0/1984	2.0/1984	where the law permits								
Max. output, PS ⁽⁰¹⁾ /kW	85/63	110/81	125/92	130/97	150/110	230/169	245/180	310/228	Manual gearbox	112 (180)	122 (196)	127 (204)	TBA (TBA)	134 (216)	155 (250)	155 (250)	155 (250)
at rpm	5000-5500	5000-5500	5000-6000	ТВА	5000-6000	4700-6200	5000-6200	5500-6500	Automatic DSG gearbox	_	122 (196)	127 (204)	TBA (TBA)	134 (216)	154 (248)	154 (248)	155 (250)
Max. torque, lbs.ft/Nm	129/175	148/200	148/200	TBA/TBA	184/250	258/350	273/370	280/380 (295/400)	Acceleration, secs 0 – 62mph								
at rpm	2000-3000	2000-3500	1400-4000	ТВА	1500-3500	1500-4600	1600-4300	2000-5400	Manual gearbox	11.9	9.9	9.1	ТВА	8.3	6.4	6.2	5.1
Gearbox	5-spd manual	6-spd manual	6-spd manual	6-spd manual	6-spd manual	6-spd manual	6-spd manual	6-spd manual	Automatic DSG gearbox	-	9.9	9.1	ТВА	8.3	6.4	6.2	4.6
	-	7-spd auto DSG	7-spd auto DSG	7-spd auto DSG	7-spd auto DSG	6-spd auto DSG	7-spd auto DSG	7-spd auto DSG	ABI insurance group, 1 - 50	11E	12E, 12E	17E, 15E, 15E	TBA, TBA	19E, 19E	32E	33E	39E
Weights, kgs									Environmental information								
Manual gearbox:									Fuel grade, minimum	Unleaded, 95 RON	Unleaded, 95 RON	Unleaded, 95 RON	Unleaded, 95 RON	Unleaded, 95 RON	Unleaded, 95 RON	Unleaded, 95 RON	Unleaded, 98 RON
Unladen weight ⁽⁰²⁾	1206	1216	1246	TBA	1294	1364	1387	1483	Fuel tank capacity, galls/ltrs (05)	11/50	11/50	11/50	11/50	11/50	11/50	11/50	12/55
Gross vehicle weight	1720	1720	1750	ТВА	1790	1850	1860	1960	Official fuel consumption								
Payload (02)	425-589	412-579	402-579	ТВА	413-571	431-561	424-548	454-552	manual gearbox,								
Axle load limit: Front	910	910	940	ТВА	950	1000	1010	1040	mpg/ltr per 100km (06)								
Rear	860	860	860	TBA	890	900	900	970	Urban	47.9/5.9 (06)	47.9/5.9 (06)	42.2/6.7 (06)	TBA (06)	45.6/6.2 (06)	36.2/7.8 (06)	32.8/8.6 [32.5/8.7] (06)	29.4/9.6 (06)
Automatic DSG gearbox:									Extra-urban	68.9/4.1 ⁽⁰⁶⁾	68.9/4.1 ⁽⁰⁶⁾	65.7/4.3 ⁽⁰⁶⁾	TBA (06)	64.2/4.4 (06)	51.4/5.5 (06)	53.3/5.3 [52.3/5.4] (06)	44.8/6.3 (06)
Unladen weight ⁽⁰²⁾	-	1236	1270	ТВА	1317	1386	1415	1505	Combined	58.9.4.8 (06)	58.9.4.8 ⁽⁰⁶⁾	54.3/5.2 (06)	TBA (06)	55.4/5.1 (06)	44.1/6.4 (06)	43.5/6.5 [42.8/6.6] (06)	37.7/7.5 (06)
Gross vehicle weight	_	1740	1770	ТВА	1810	1870	1890	1990	Official fuel consumption								
Payload (02)	_	412-579	400-575	ТВА	412-568	429-559	426-550	461-560	automatic DSG gearbox,								
Axle load limit: Front	-	930	960	ТВА	970	1020	1040	1070	mpg/ltr per 100km (06)								
Rear	-	860	860	TBA	890	900	900	970	Urban	-	[50.4/5.6] (06)	[45.6/6.2] (06)	[TBA] ⁽⁰⁶⁾	[45.6/6.2] (06)	34.9/8.1 [34.4/8.2] (06)	34.4/8.2 (06)	33.2/8.5 [32.8/8.6] ⁽⁰⁶⁾
									Extra-urban	-	[67.3/4.2] (06)	[64.2/4.4] (06)	[TBA] ⁽⁰⁶⁾	[65.7/4.3] (06)	53.3/5.3 [52.3/5.4] (06)	54.3/5.2 (06)	47.9/5.9 [47.1/6.0] (06)
Trailer load limits, kgs ⁽⁰³⁾									Combined	-	[60.1/4.7] (06)	[55.4/5.1] (06)	[TBA] ⁽⁰⁶⁾	[56.5/5.0] (06)	44.8/6.3 [44.1/6.4] (06)	44.8/6.3 (06)	40.9/6.9 [40.4/7.0] (06)
Braked 12% incline:									Official CO ₂ emission, g/km								
Manual gearbox	1100	1300	1400	ТВА	1500	1600	1600	-	Manual gearbox ⁽⁰⁶⁾	108 (06)	109 (06)	120 (06)	TBA (06), (07)	116 (06)	148 (06)	148 [150] ⁽⁰⁶⁾	180 (06)
Automatic DSG gearbox	-	1300	1400	TBA	1500	1600	1600	_	Automatic DSG gearbox ⁽⁰⁶⁾		[107] (06)	[119] (06)	[TBA] ^{(06), (07)}	[114] (06)	145 [148] (06)	144 (06)	160 [163] (06)
Unbraked:									Emission class	EURO 6	EURO 6	EURO 6	EURO 6	EURO 6	EURO 6	EURO 6	EURO 6
Manual gearbox	600	600	620	ТВА	640	680	690	-	Noise, dB								
Automatic DSG gearbox	-	610	630	ТВА	650	690	700	_	Manual gearbox	70	71	71	ТВА	69	72	72	69
Towbar load limit	80	80	80	ТВА	80	80	80	-	Automatic DSG gearbox	_	69	71	ТВА	69	74	72	70
Max. roof load	75	75	75	ТВА	75	75	75	75	[] 5-door models.		-						

() DSG figures. Please consult your authorised Volkswagen retailer or visit www.volkswagen.co.uk for more details.

Technical specification – Golf – diesel.

Engine	S, SE [†] , SE Navigation [†] 1.6 ltr TDI 115 PS	GT 1.6 ltr TDI 115 PS	SE, SE Navigation 2.0 ltr TDI 150 PS	GT, R-Line 2.0 ltr TDI 150 PS	GTD 2.0 ltr TDI 184 PS	GTD BlueLine 2.0 ltr TDI 184 PS	Performance	S, SE [†] , SE Navigation [†] 1.6 ltr TDI 115 PS	GT 1.6 ltr TDI 115 PS	SE, SE Navigation 2.0 ltr TDI 150 PS	GT, R-Line 2.0 ltr TDI 150 PS	GTD 2.0 ltr TDI 184 PS	GTD BlueLine 2.0 ltr TDI 184 PS
Engine type	4 cylinder diesel	4 cylinder diesel	4 cylinder diesel	4 cylinder diesel	4 cylinder diesel	4 cylinder diesel	Top speed, mph (km/h),						
Cubic capacity, ltrs/cc	1.6/1598	1.6/1598	2.0/1968	2.0/1968	2.0/1968	2.0/1968	where the law permits						
Max. output, PS ⁽⁰¹⁾ /kW	115/85	115/85	150/110	150/110	184/135	184/135	Manual gearbox	123 (198)	123 (198)	134 (216)	134 (216)	144 (231)	144 (231)
at rpm	3250-4000	3250-4000	3500-4000	3500-4000	3500-4000	3500-4000	Automatic DSG gearbox	123 (198)	123 (198)	133 (214)	133 (214)	143 (230)	143 (230)
Max. torque, lbs.ft/Nm	184/250	184/250	251/340	251/340	280/380	280/380	Acceleration, secs 0 – 62mph	- \ - /	- \ - /				- \ /
at rpm	1500-3200	1500-3200	1750-3000	1750-3000	1750-3250	1750-3250	Manual gearbox	10.2	10.2	8.6	8.6	7.5	7.5
Gearbox	5-spd manual	5-spd manual	6-spd manual	6-spd manual	6-spd manual	6-spd manual	Automatic DSG gearbox	10.5	10.5	8.6	8.6	7.4	7.4
	7-spd auto DSG [†]	7-spd auto DSG	7-spd auto DSG	7-spd auto DSG	7-spd auto DSG	7-spd auto DSG	ABI insurance group, 1 - 50	15E, 13E, 13E	13E	18E, 18E	19E, 20E	27E	27E
Weights, kgs							Environmental information						
Manual gearbox:							Fuel grade, minimum	Diesel (04)	Diesel (04)	Diesel (04)	Diesel (04)	Diesel (04)	Diesel (04)
Unladen weight (02)	1301	1301	1366	1366	1395	1395	Fuel tank capacity, galls/ltrs (05)	11/50	11/50	11/50	11/50	11/50	11/50
Gross vehicle weight	1800	1800	1850	1850	1890	1890	Official fuel consumption						
Payload (02)	402-574	402-574	404-559	404-559	432-570	432-570	manual gearbox,						
Axle load limit: Front	1000	1000	1030	1030	1050	1050	mpg/ltr per 100km ⁽⁰⁶⁾						
Rear	850	850	870	870	890	890	Urban	61.4/4.6 (06)	60.1/4.7 (06)	56.5/5.0 (06)	55.4/5.1 ⁽⁰⁶⁾	52.3/5.4 [51.4/5.5] (06)	54.3/5.2 [53.3/5.3] ⁽⁰⁶⁾
Automatic DSG gearbox:							Extra-urban	74.3/3.8 (06)	72.4/3.9 (06)	76.3/3.7 (06)	74.3/3.8 (06)	67.3/4.2 [65.7/4.3] (06)	70.6/4.0 [68.9/4.1] (06)
Unladen weight ⁽⁰²⁾	1321	1321	1391	1391	1416	1416	Combined	68.9/4.1 ⁽⁰⁶⁾	67.3/4.2 (06)	67.3/4.2 (06)	65.7/4.3 ⁽⁰⁶⁾	61.4/4.6 [60.1/4.7] (06)	64.2/4.4 [62.8/4.5] (06)
Gross vehicle weight	1820	1820	1880	1880	1900	1900	Official fuel consumption						
Payload (02)	402-574	402-574	406-564	406-564	420-559	420-559	automatic DSG gearbox,						
Axle load limit: Front	1020	1020	1060	1060	1070	1070	mpg/ltr per 100km (06)						
Rear	850	850	870	870	880	880	Urban	[68.9/4.1] (06)	[67.3/4.2] (06)	[55.4/5.1] ⁽⁰⁶⁾	[54.3/5.2] (06)	53.3/5.3 (06)	55.4/5.1 ⁽⁰⁶⁾
							Extra-urban	[74.3/3.8] (06)	[72.4/3.9] (06)	[72.4/3.9] (06)	[70.6/4.0] (06)	64.2/4.4 (06)	67.3/4.2 (06)
Trailer load limits, kgs ⁽⁰³⁾							Combined	[72.4/3.9] (06)	[70.6/4.0] (06)	[64.2/4.4] (06)	[62.8/4.5] (06)	60.1/4.7 (06)	62.8/4.5 ⁽⁰⁶⁾
Braked 12% incline:							Official CO ₂ emission, g/km						
Manual gearbox	1500	1500	1600	1600	1600	1600	Manual gearbox ⁽⁰⁶⁾	106 (06)	109 (06)	109 (06)	111 (06)	122 [125] (06)	116 [119] (06)
Automatic DSG gearbox	1500	1500	1600	1600	1600	1600	Automatic DSG gearbox (06)	[102] (06)	[105] (06)	[114] (06)	[117] (06)	124 (06)	118 (06)
Unbraked:							Emission class	EURO 6	EURO 6	EURO 6	EURO 6	EURO 6	EURO 6
Manual gearbox	650	650	680	680	690	690	Noise, dB						
Automatic DSG gearbox	660	660	690	690	700	700	Manual gearbox	72	72	73	73	73	73
Towbar load limit	80	80	80	80	80	80	Automatic DSG gearbox	71	71	70	70	68	68
Max. roof load	75	75	75	75	75	75	[] 5-door models.						

† Seven speed automatic gearbox only available on SE and SE Navigation models.

Technical specification – Golf Estate – petrol.

	S 1.0 ltr TSI 85 PS	SE, SE Navigation 1.0 ltr TSI 110 PS	S, SE, SE Navigation 1.4 ltr TSI 125 PS	SE, SE Navigation 1.5 ltr TSI EVO 130 PS	GT 1.5 ltr TSI EVO 150 PS	R 2.0 ltr TSI 310 PS 4MOTION		S 1.0 ltr TSI 85 PS	SE, SE Navigation 1.0 ltr TSI 110 PS	S, SE, SE Navigation 1.4 ltr TSI 125 PS	SE, SE Navigation 1.5 ltr TSI EVO 130 PS	GT 1.5 ltr TSI EVO 150 PS	R 2.0 ltr TSI 310 PS 4MOTIO
ngine			6 B I I		/ B I I	/ H I . I	Performance						
ngine type	3 cylinder petrol	3 cylinder petrol	4 cylinder petrol	4 cylinder petrol	4 cylinder petrol	4 cylinder petrol	Top speed, mph (km/h),						
ubic capacity, ltrs/cc	1.0/999	1.0/999	1.4/1395	1.5/1495	1.5/1498	2.0/1984	where the law permits						
ax. output, PS ⁽⁰¹⁾ /kW	85/63	110/81	125/92	130/97	150/110	310/228	Manual gearbox	112 (180)	122 (197)	127 (205)	TBA (TBA)	135 (218)	-
at rpm	5000-5500	5000-5500	5000-6000	TBA	5000-6000	5500-6500	Automatic DSG gearbox	-	122 (197)	127 (205)	TBA (TBA)	135 (218)	155 (250)
ax. torque, lbs.ft/Nm	129/175	148/200	148/200	TBA/TBA	184/250	280/380	Acceleration, secs 0 – 62mph						
at rpm	2000-3000	2000-3500	1400-4000	TBA	1500-3500	2000-5400	Manual gearbox	12.6	10.4	9.5	ТВА	8.7	-
earbox	5-spd manual	6-spd manual	6-spd manual	6-spd manual	6-spd manual	-	Automatic DSG gearbox	-	10.4	9.5	ТВА	8.7	4.8
	-	7-spd auto DSG	7-spd auto DSG	7-spd auto DSG	7-spd auto DSG	7-spd auto DSG	ABI insurance group, 1 - 50	11E	12E, 12E	17E, 15E, 15E	TBA, TBA	18E, 18E	39E
/eights, kgs							Environmental information						
1anual gearbox:							Fuel grade, minimum	Unleaded, 95 RON	Unleaded, 95 RON	Unleaded, 95 RON	Unleaded, 95 RON	Unleaded, 95 RON	Unleaded, 98 RON
Unladen weight ⁽⁰²⁾	ТВА	1295	1316	TBA	1360	-	Fuel tank capacity, galls/ltrs (05)	11/50	11/50	11/50	11/50	11/50	12/55
Gross vehicle weight	ТВА	1850	1850	TBA	1890	_	Official fuel consumption						
Payload (02)	TBA	446-630	415-609	TBA	430-605	_	manual gearbox,						
Axle load limit: Front	ТВА	910	920	TBA	940	-	mpg/ltr per 100km ⁽⁰⁶⁾						
Rear	TBA	990	980	ТВА	1000	-	Urban	47.9/5.9 (06)	47.1/6.0 (06)	40.9/6.9 (06)	TBA ⁽⁰⁶⁾	45.6/6.2 (06)	_
utomatic DSG gearbox:							Extra-urban	68.9/4.1 ⁽⁰⁶⁾	67.3/4.2 (06)	64.2/4.4 (06)	TBA ⁽⁰⁶⁾	64.2/4.4 (06)	-
Unladen weight (02)	-	1317	1338	TBA	1384	1593	Combined	58.9/4.8 (06)	57.6/4.9 (06)	53.3/5.3 (06)	TBA ⁽⁰⁶⁾	55.4/5.1 (06)	_
Gross vehicle weight	-	1860	1880	TBA	1910	2110	Official fuel consumption						
Payload (02)	-	434-618	426-617	TBA	428-601	488-592	automatic DSG gearbox,						
Axle load limit: Front	_	930	950	TBA	960	1060	mpg/ltr per 100km ⁽⁰⁶⁾						
Rear	-	980	980	TBA	1000	1100	Urban	_	49.6/5.7 (06)	45.6/6.2 (06)	TBA ⁽⁰⁶⁾	45.6/6.2 (06)	31.7/8.9 (06)
							Extra-urban	_	65.7/4.3 ⁽⁰⁶⁾	64.2/4.4 (06)	TBA ⁽⁰⁶⁾	65.7/4.3 ⁽⁰⁶⁾	45.6/6.2 (06)
railer load limits, kgs ⁽⁰³⁾							Combined	_	58.9/4.8 (06)	55.4/5.1 (06)	TBA ⁽⁰⁶⁾	56.5/5.0 (06)	39.2/7.2 (06)
raked 12% incline:							Official CO ₂ emission, g/km						
Manual gearbox	ТВА	1300	1400	TBA	1500	-	Manual gearbox ⁽⁰⁶⁾	109 (06)	112 (06)	123 (06)	TBA (06)	116 (06)	-
Automatic DSG gearbox	-	1300	1400	TBA	1500	-	Automatic DSG gearbox ⁽⁰⁶⁾	-	110 (06)	118 (06)	TBA ⁽⁰⁶⁾	114 (06)	164 (06)
nbraked:							Emission class	EURO 6	EURO 6	EURO 6	EURO 6	EURO 6	EURO 6
Manual gearbox	ТВА	640	650	TBA	680	-	Noise, dB						
Automatic DSG gearbox	-	650	660	TBA	690	_	Manual gearbox	70	72	71	TBA	69	_
owbar load limit	80	80	80	80	80	_	Automatic DSG gearbox	-	71	70	TBA	69	71
lax. roof load	75	75	75	75	75	75			·-			<u>.</u>	·-

Technical specification – Golf Estate – diesel.

Engine	S 1.6 ltr TDI 90 PS	S, SE†, SE Navigation†, GT† 1.6 ltr TDI 115 PS	SE, SE Navigation, GT 2.0 ltr TDI 150 PS	Alltrack 2.0 ltr TDI 150 PS 4MOTION	Alltrack 2.0 ltr TDI 184 PS 4MOTION	GTD, GTD BlueLine 2.0 ltr TDI 184 PS	Performance	S 1.6 ltr TDI 90 PS	S, SE†, SE Navigation†, GT† 1.6 ltr TDI 115 PS	SE, SE Navigation, GT 2.0 Itr TDI 150 PS	Alltrack 2.0 ltr TDI 150 PS 4MOTION	Alltrack 2.0 ltr TDI 184 PS 4MOTION	GTD, GTD BlueLine 2.0 ltr TDI 184 PS
Engine type	4 cylinder diesel	4 cylinder diesel	4 cylinder diesel	4 cylinder diesel	4 cylinder diesel	4 cylinder diesel	Top speed, mph (km/h),						
ubic capacity, ltrs/cc	1.6/1598	1.6/1598	2.0/1968	2.0/1968	2.0/1968	2.0/1968							
1ax. output, PS ⁽⁰¹⁾ /kW	90/66	115/85	150/110	150/110	184/135	184/135	Manual gearbox	116 (187)	124 (200)	135 (218)	129 (207)	_	144 (231)
at rpm	2750-4600	3250-4000	3500-4000	3500-4000	3500-4000	3500-4000	Automatic DSG gearbox	-	124 (200)	134 (216)	-	136 (219)	143 (230)
ax. torque, lbs.ft/Nm	170/230	184/250	251/340	251/340	280/380	280/380	Acceleration, secs 0 – 62mph						
at rpm	1400-2000	1500-3200	1750-3000	1750-3000	1750-3250	1750-3250	Manual gearbox	12.9	10.7	8.9	8.9	_	7.9
earbox	5-spd manual	5-spd manual	6-spd manual	6-spd manual	_	6-spd manual	Automatic DSG gearbox	-	10.7	8.9	-	7.8	7.8
	-	7-spd auto DSG [†]	7-spd auto DSG	-	7-spd auto DSG	7-spd auto DSG	ABI insurance group, 1 - 50	11E	15E, 13E, 13E, 13E	18E, 18E, 19E	17E	22E	27E
/eights, kgs							Environmental information						
lanual gearbox:							Fuel grade, minimum	Diesel (04)	Diesel (04)	Diesel (04)	Diesel (04)	Diesel (04)	Diesel (04)
Unladen weight (02)	1296	1376	1438	1541	-	1466	Fuel tank capacity, galls/ltrs ⁽⁰⁵⁾	11/50	11/50	11/50	11/50	11/50	11/50
Gross vehicle weight	1920	1930	1970	2050	_	1990	Official fuel consumption						
Payload (02)	629	440-629	435-607	426-584	_	442-599	manual gearbox,						
Axle load limit: Front	ТВА	1000	1030	1050	-	1040	mpg/ltr per 100km ⁽⁰⁶⁾						
Rear	TBA	980	990	1050	-	1000	Urban	61.4/4.6 (06)	61.4/4.6 [60.1/4.7] (06)	54.3/5.2 [53.3/5.3] (06)	47.1/6.0 (06)	-	51.4/5.5 (06)
utomatic DSG gearbox:							Extra-urban	74.3/3.8 (06)	74.3/3.8 [72.4/3.9] (06)	74.3/3.8 [72.4/3.9] (06)	62.8/4.5 ⁽⁰⁶⁾	-	65.7/4.3 ⁽⁰⁶⁾
Unladen weight ⁽⁰²⁾	-	1395	1458	-	1576	1492	Combined	68.9/4.1 ⁽⁰⁶⁾	68.9/4.1 [67.3/4.2] ⁽⁰⁶⁾	65.7/4.3 [64.2/4.4] (06)	55.4/5.1 ⁽⁰⁶⁾	-	60.1/4.7 (06)
Gross vehicle weight	-	1940	1990	-	2090	2020	Official fuel consumption						
Payload (02)	-	431-620	424-607	-	431-589	446-603	automatic DSG gearbox,						
Axle load limit: Front	_	1020	1060	-	1090	1070	mpg/ltr per 100km (06)						
Rear	-	970	980	-	1050	1000	Urban	-	67.3/4.2 [65.7/4.3] ⁽⁰⁶⁾	55.4/5.1 [54.3/5.2] ⁽⁰⁶⁾	-	47.9/5.9 (06)	53.3/5.3 ⁽⁰⁶⁾
							Extra-urban	-	74.3/3.8 [72.4/3.9] (06)	70.6/4.0 [68.9/4.1] (06)	-	58.9/4.8 (06)	62.8/4.5 ⁽⁰⁶⁾
railer load limits, kgs ⁽⁰³⁾							Combined	-	70.6/4.0 [68.9/4.1] (06)	64.2/4.4 [62.8/4.5] (06)	-	54.3/5.2 (06)	58.9/4.8 ⁽⁰⁶⁾
Braked 12% incline:							Official CO ₂ emission, g/km						
Manual gearbox	1400	1500	1600	2000	-	1600	Manual gearbox (06)	106 (06)	106 [109] (06)	111 [113] (06)	133 (06)	-	124 (06)
Automatic DSG gearbox	-	1500	1600	-	2000	1600	Automatic DSG gearbox (06)	-	103 [106] (06)	114 [117] (06)	-	137 (06)	125 (06)
nbraked:							Emission class	EURO 6	EURO 6	EURO 6	EURO 6	EURO 6	EURO 6
Manual gearbox	680	680	710	750	-	730	Noise, dB						
Automatic DSG gearbox	-	690	720	-	750	740	Manual gearbox	72	73	72	72	-	72
ſowbar load limit	80	80	80	80	80	80	Automatic DSG gearbox	-	70	70	_	69	69
Max. roof load	75	75	75	75	75	75	[] GT figures.						

† Seven speed automatic gearbox only available on SE, SE Navigation and GT models.

Technology.

Technical specification notes

- 01) The maximum power output figures are quoted in PS (or Pferdestärke, which is the metric equivalent of horsepower). To convert from metric to imperial horsepower, divide the PS figure by 1.0139.
- 02) Figures are calculated in accordance with manufacturer's criteria. The individual unladen weight depends on the specification of the vehicle, this then reduces the possible payload accordingly. The unladen weight and payload both include the fuel tank 90% full, driver (68kg) and luggage (7kg) in line with EU directive 95/48. Unladen weight shown refers to 3-door models. The unladen weight of 5-door models will increase by 30kg.
- 03) With increasing altitude the engine performance diminishes. From 1,000m above sea level and for every 1,000m thereafter 10% of the vehicle/trailer weight (trailer weight + gross vehicle weight) must be deducted.
- 04) The use of 100% RME and FAME (bio diesel) is not possible. Forecourt diesel with up to 7% bio diesel content, adhering to standard BS EN 590, can be used in diesel engines. The use of ethanol in forecourt petrol meeting BS EN 228 is allowable.
- 05) The size of the fuel tank is approximate and therefore it may be possible to add a greater amount of fuel than the size of the tank specified, due to the space in the filler neck.
- 06) Fuel consumption and CO₂ figures are obtained under standardised EU test conditions (Directive 93/116/ EEC). This allows a direct comparison between different manufacturer models but may not represent the actual fuel consumption and CO₂ emissions achieved in 'real world' driving conditions. More information is available on the Volkswagen website at www.volkswagen.co.uk and at www.dft.gov.uk/vca. CO₂ is the main greenhouse gas responsible for global warming. This information should be used for illustration purposes only. Choosing larger alloy wheels than standard may result in increased fuel consumption as well as higher CO₂ emissions and subsequently increased Vehicle Excise Duty (VED) band, and BIK rates paid for company car drivers will increase. In some instances, the 'On the road' cost paid for the vehicle may increase as a result of the increased VED rate. The specifications contained in this brochure are for information purposes only and are subject to change.
- 07) The CO_2 figure quoted is a provisional figure which has yet to be confirmed.

Transmission

- Electronic differential lock, combined with a hydraulically operated single-plate dry clutch with asbestosfree lining via a six or seven speed automatic DSG gearbox
- Front wheel drive through asbestos-free single-plate dry clutch. Hydraulic clutch-mechanism. Five or six speed manual, six or seven speed automatic DSG gearbox with double joint half axles (wet clutch on six speed DSG models)
- Four wheel drive (R only) with electronically controlled multi-plate clutch. Hydraulically operated singleplate dry clutch with asbestos-free lining via a six speed manual or six speed auto DSG gearbox with double joint half axles (wet clutch on six speed DSG models)

Brakes

- Electronically controlled Anti-lock Braking System (ABS) with Electronic Brake-pressure Distribution (EBD)
- Diagonal twin-circuit brake system with ventilated front disc brakes and rear disc brakes
- Asbestos-free brake pad
- HBA (Hydraulic Brake Assist)

Steering

- Electro-mechanical steering rack
- Collapsible, height and lengthways adjustable safety steering column

Running gear

- ESC (Electronic Stability Control) including EDL (Electronic Differential Lock), ASR (Traction Control) and Countersteer Support - Front suspension through coil springs with telescopic shock absorbers, all elements integrated in chassis legs
- Mechanical limited slip differential (230 PS GTI Performance pack only)
- Twist beam rear axle (1.0 litre TSI 85 PS, 1.0 litre TSI 110 PS, 1.6 litre TDI 90 PS, 1.6 litre TDI 115 PS) Multilink rear axle (1.4 litre TSI 125 PS, 1.5 litre TSI EVO 130 PS, 1.5 litre TSI EVO 150 PS,
- 2.0 litre TSI 230 PS, 2.0 litre TSI 245 PS, 2.0 litre TSI 310 PS, 2.0 litre TDI 150 PS, 2.0 litre TDI 184 PS) - Wheel control: front through chassis legs and (lower) triangular wishbones (directionally stabilising steering roll radius)

Engines

- Rear suspension with gas pressure shock absorbers and separate springs
- Wheel control: rear through four-link suspension with independent wheel suspension Front and rear anti-roll bar
- XDS electronic differential lock

Front transverse-installed engine

- 1.0 litre/85 PS⁽⁰¹⁾ (63 kW) petrol engine: EU6 emissions standard, three cylinder in-line direct injection engine, with two valves per cylinder. Fitted with a turbocharger module with electric boost pressure regulation. Available with a five speed manual transmission

 1.0 litre/110 PS ⁽⁰¹⁾ (81 kW) petrol engine: EU6 emissions standard, three cylinder in-line direct injection engine. Available with a six speed manual or a seven speed automatic DSG transmission

- 1.4 litre/125 PS⁽⁰¹⁾ (92 kW) petrol engine: EU6 emissions standard, four cylinder in-line direct injection turbocharged engine, with four valves per cylinder. Fitted with a turbocharger. Available with a six speed manual or a seven speed automatic DSG transmission

 1.5 litre/130 PS⁽⁰¹⁾ (97 kW) petrol engine: EU6 emissions standard, four cylinder in-line direct injection turbocharged engine, with four valves per cylinder. Fitted with a turbocharger. Available with a six speed manual or a seven speed automatic DSG transmission

1.5 litre/150 PS⁽⁰¹⁾ (110 kW) petrol engine: EU6 emissions standard, four cylinder in-line direct injection turbocharged engine, with four valves per cylinder. Fitted with a turbocharger. Available with a six speed manual or a seven speed automatic DSG transmission

Engines (continued)

- 2.0 litre/230 PS⁽⁰¹⁾ (169 kW) petrol engine: EU6 emissions standard, four cylinder in-line direct injection turbocharged engine. Fitted with four valves per cylinder and a turbocharger. Available with a six speed manual or a six speed automatic DSG transmission
- 2.0 litre/245 PS⁽⁰¹⁾ (180 kW) petrol engine: EU6 emissions standard, four cylinder in-line direct injection turbocharged engine. Fitted with four valves per cylinder and a turbocharger. Available with a six speed manual or a seven speed automatic DSG transmission
- 2.0 litre/310 PS⁽⁰¹⁾ (228 kW) petrol engine: EU6 emissions standard, four cylinder in-line direct injection turbocharged engine. Fitted with four valves per cylinder and a turbocharger. Available with a six speed manual or a seven speed automatic DSG transmission
- 1.6 litre/90 PS⁽⁰¹⁾ (66 kW) common rail diesel engine: EU6 emissions standard, four cylinder in-line turbocharged engine, with four valves per cylinder. Fitted with a turbocharger and a DPF (diesel particulate filter). Available with a five speed manual transmission
- 1.6 litre/115 PS⁽⁰¹⁾ (85 kW) common rail diesel engine: EU6 emissions standard, four cylinder in-line common rail diesel engine, with four valves per cylinder. Fitted with a turbocharger and a DPF (diesel particulate filter). Available with a five speed manual or a seven speed automatic DSG transmission
- 2.0 litre/150 PS⁽⁰¹⁾ (110 kW) common rail diesel engine: EU6 emissions standard, four cylinder in-line common rail diesel engine, with four valves per cylinder. Fitted with a turbocharger and a DPF (diesel particulate filter). Available with a six speed manual or a seven speed automatic DSG transmission
- 2.0 litre/184 PS⁽⁰¹⁾ (135 kW) common rail diesel engine: EU6 emissions standard, four cylinder in-line common rail diesel engine, with four valves per cylinder. Fitted with a turbocharger and a DPF (diesel particulate filter). Available with a six speed manual or a seven speed automatic DSG transmission

Technical specification - Golf GTE and GTE Advance (Hatch only)

Engine		E
Engine type	4 cylinder petrol. TSI Plug-In-Hybrid	C
Cubic capacity, ltrs/cc	1.4/1395	0
Injection/Charge	Direct injection/Turbocharger	E
Max output, PS ⁽⁰¹⁾ /kW	150/110	
at rpm	5000-6000	D
Max. torque, lbs.ft/Nm	184/250	E
at rpm	1500-3500	Т
Gearbox	6-spd auto DSG	
		E
Electric motor/charging system		L
Electrical power, PS ⁽⁰¹⁾ /kW	102/75	v
at rpm	2500	H
Combined max output, PS ⁽⁰¹⁾ /kW	204/150	v
Combined max torque, lbs.ft/Nm	258/350	
Battery type	Lithium-ion	N
Battery energy capacity, kWh	8.7	v
Charging time: AC 2.3 kW, 100% State of Charge, hour:min	3:45	v
AC 3.6 kW, 100% State of Charge, hour:min	2:15	
		v
Performance (at kerb weight + 200kg)		U
Top speed, mph (km/h), where the law permits	138 (222)	G
Acceleration, secs 0 – 62mph	7.6	P
		A
Fuel consumption (99/100EC)		_
Fuel grade minimum	Premium, 95 RON	B
Fuel tank capacity, galls/ltrs (02)	9/40	L
Urban, mpg/ltr 100km ⁽⁰³⁾	57.6/4.9 [56.5/5.0] ⁽⁰³⁾	
Extra Urban, mpg/ltr 100km (03)	N/A [N/A] ⁽⁰³⁾	
Combined, mpg/ltr 100km ⁽⁰³⁾	166.2/1.7 [156.9/1.8] ⁽⁰³⁾	
Combined official CO ₂ emission, g/km ⁽⁰³⁾	38 [40] ⁽⁰³⁾	N
Emission class	EURO 6	A

Electrical power consumption kWh/62 miles			nical spe
Combined, kWh/62 miles (04)	115 [120]	01)	The max horsepo
Official CO ₂ emission, g/km (in e-mode, whilst in motion)	0	02)	•
Efficiency class ⁽⁰⁵⁾	A+		than the
		03)	Fuel cor
Driving range			EEC). Th actual f
Electric driving range (NEDC), miles/km (06)	31/49		Volkswa
Total range (NEDC), miles/km (06)	514/827		influence and fact
			as stand
Exterior dimensions			an incre In some
Length, mm	4270		of the ir
Width, mm	1799		and are The 'cor
Height, mm	1457		the batt
Wheelbase, mm	2631		average
			conditio
Maximum luggage capacity, litres VDA measuring method us	sing 200 x 100 x 50mm blocks		litre TSI
	sing 200 x 100 x 50mm blocks 272		litre TSI under st compari
Maximum luggage capacity, litres VDA measuring method us With rear seats upright	•		litre TSI under st compari fuel con
Maximum luggage capacity, litres VDA measuring method us With rear seats upright	272		litre TSI under st compari fuel con and acce resistan
Maximum luggage capacity, litres VDA measuring method us	272		litre TSI under st compari fuel con and acco resistan perform
Maximum luggage capacity, litres VDA measuring method us With rear seats upright With rear seats folded Weights, kgs ⁽⁰⁷⁾	272		litre TSI under st compari fuel con and acco resistan perform Efficient
Maximum luggage capacity, litres VDA measuring method us With rear seats upright With rear seats folded	272 1162		litre TSI under st compari fuel com and accor resistan perform Efficien weight. A+, A, B
Maximum luggage capacity, litres VDA measuring method us With rear seats upright With rear seats folded Weights, kgs ⁽⁰⁷⁾ Unladen weight ⁽⁰⁸⁾	272 1162 1615	05)	litre TSI under st compari fuel com and accor resistan perform Efficien weight. A+, A, B The spe
Maximum luggage capacity, litres VDA measuring method us With rear seats upright With rear seats folded Weights, kgs ⁽⁰⁷⁾ Unladen weight ⁽⁰⁸⁾ Gross vehicle weight Payload ⁽⁰⁸⁾	272 1162 1615 2040	06)	litre TSI under st compari fuel con and accor resistan perform Efficien weight. A+, A, B The spe equipm hybrid, I
Maximum luggage capacity, litres VDA measuring method us With rear seats upright With rear seats folded Weights, kgs ⁽⁰⁷⁾ Unladen weight ⁽⁰⁸⁾ Gross vehicle weight	272 1162 1615 2040 399-500		litre TSI under st compari fuel con and accor resistan perform Efficien weight. A+, A, B The spe equipm hybrid, I With inc
Maximum luggage capacity, litres VDA measuring method us With rear seats upright With rear seats folded Weights, kgs ⁽⁰⁷⁾ Unladen weight ⁽⁰⁸⁾ Gross vehicle weight Payload ⁽⁰⁸⁾ Axle load limit: Front Rear	272 1162 1615 2040 399-500 1080	06)	litre TSI under si compar fuel con and acc resistan perform Efficien weight. A+, A, B The spe equipm hybrid, I With ind 1,000m
Maximum luggage capacity, litres VDA measuring method us With rear seats upright With rear seats folded Weights, kgs ⁽⁰⁷⁾ Unladen weight ⁽⁰⁸⁾ Gross vehicle weight Payload ⁽⁰⁸⁾ Axle load limit: Front Rear Braked 12% incline	272 1162 1615 2040 399-500 1080 1010	06) 07)	litre TSI under st compari fuel con and accor resistan perform Efficien weight. A+, A, B The spe equipm. With inc 1,000m deducte Figures
Maximum luggage capacity, litres VDA measuring method us With rear seats upright With rear seats folded Weights, kgs ⁽⁰⁷⁾ Unladen weight ⁽⁰⁸⁾ Gross vehicle weight Payload ⁽⁰⁸⁾ Axle load limit: Front	272 1162 1615 2040 399-500 1080 1010 1500	06) 07)	litre TSI under st compari fuel con and acco resistan perform Efficient weight. A+, A, B The spe equipme hybrid, I

Automatic DSG gearbox

TBA

[] GTE Advance.

Please consult your authorised Volkswagen retailer or visit www.volkswagen.co.uk for more details.

cal specification notes

The maximum power output figures are quoted in PS (or Pferdestärke, which is the metric equivalent of norsepower). To convert from metric to imperial horsepower, divide the PS figure by 1.0139. The size of the fuel tank is approximate and therefore it may be possible to add a greater amount of fuel

the size of the fuel tank is approximate and therefore it may be possible to add a greater amount of it than the size of the tank specified, due to the space in the filler neck.

Fuel consumption and CO_2 figures are obtained under standardised EU test conditions (Directive 93/116/ EEC). This allows a direct comparison between different manufacturer models but may not represent the actual fuel consumption achieved in 'real world' driving conditions. More information is available on the Volkswagen website at www.volkswagen.co.uk and at www.dft.gov.uk/vca. The weight of a vehicle will nfluence the level of CO_2 emissions it produces; as a result, vehicles with higher levels of specification and factory-fitted options may emit higher levels of CO_2 . Choosing larger alloy wheels than those fitted as standard may result in increased fuel consumption as well as higher CO_2 emissions and subsequently an increased Vehicle Excise Duty (VED) band. BIK rates paid by company car drivers may also increase. In some instances, the recommended 'On the road' retail price paid for a vehicle may increase as a result of the increased VED rate. The specifications contained in this brochure are for information purposes only and are subject to change.

The 'combined/weighted' fuel consumption/CO₂ figures are calculated from two test results: one when the battery is fully charged and another when the battery is discharged. The two results are a weighted average, taking into account mileage range on battery power only, providing a figure in a variety of charge conditions. Battery charged using mains-sourced electricity via plug-in. Extended range achieved by 1.4 itre TSI petrol engine generating electricity. Fuel consumption and CO₂ emissions figures are obtained under standardised test conditions (Directive 93/116/EEC) using a representative model. This allows direct comparison between different models from different manufacturers, but may not represent the actual fuel consumption achieved in 'real world' driving conditions. Emissions are while driving. Extra equipment and accessories (add-on parts, tyres etc.) can change relevant vehicle parameters, such as weight, rolling resistance and aerodynamics, and with weather and traffic conditions, can affect consumption and performance values.

Efficiency classes assess vehicles according to CO₂ emissions, taking into account the vehicle's unladen veight. Vehicles conforming to that are graded D. Vehicles that are better than today's average are graded A+, A, B or C. Vehicles that are worse than the average are graded E, F or G.

The specified NEDC range can vary because of driving style, speed, use of additional electrical consuming equipment, outside temperature, number of people in car/maximum load, driving style selection (e-mode, hybrid, battery hold, battery charge or 'GTE' mode) and terrain.

Vith increasing altitude the engine performance diminishes. From 1,000m above sea level and for every ,000m thereafter 10% of the vehicle/trailer weight (trailer weight + gross vehicle weight) must be leducted.

Figures are calculated in accordance with manufacturer's criteria. The individual unladen weight depends on the specification of the vehicle, this then reduces the possible payload accordingly. The unladen weight and payload both include the fuel tank 90% full, driver (68kg) and luggage (7kg) in line with EU directive



Dimensions – Golf.

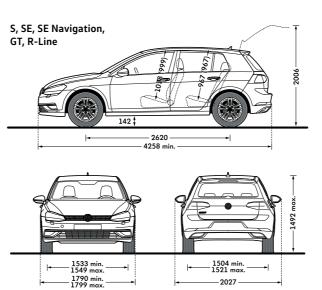
Exterior dimensions	S, SE, SE Navigation, GT, R-Line	GTD, GTD BlueLine, GTI, GTI Performance	R	GTE, GTE Advance
Length – min., mm	4258	4268	4263	4276
Width – excl. door mirrors – 3-door/5-door min./max., mm	1790/1799	1790/1799	1790/1799	1799/1799
Height – max., mm	1492	1482	1465	1484
Height – opened tailgate/floor, mm	2006	1996	1990	2016
Wheelbase, mm	2620	2626	2626	2630
Turning circle, m	10.9	10.9	10.9	10.9
Interior dimensions				
Effective headroom – front, mm (with sunroof)	1018 (999)	1018 (999)	1018 (999)	1018 (999)
Effective headroom – rear, mm (with sunroof)	967 (967)	967 (967)	967 (967)	967 (967)
Interior width, front – 3-door/5-door, mm	1469	1469	1469	1469
Interior width, rear – 3-door/5-door, mm	1440	1440	1440	1440

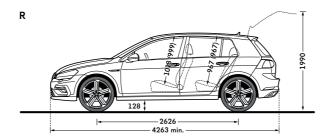
Maximum luggage capacity, litres VDA measuring	
method using 200 x 100 x 50mm blocks	

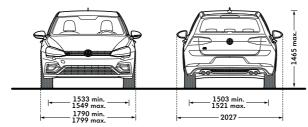
With rear seats upright	380	380	343	272
With rear seats folded	1270	1270	1233	1162

Figures shown are for standard specification models. The addition of certain factory-fitted options and/or accessories may affect some of the dimensions shown.

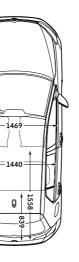
On illustrations, where arrows and figures are shown inside of the vehicle, the measurements are for interior dimensions. Where arrows and figures are shown outside of the vehicle, the measurements are for exterior dimensions.

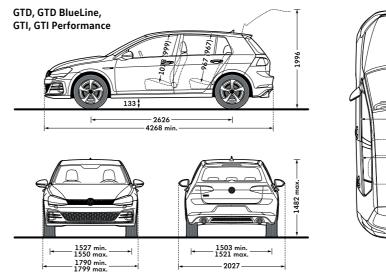


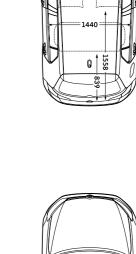








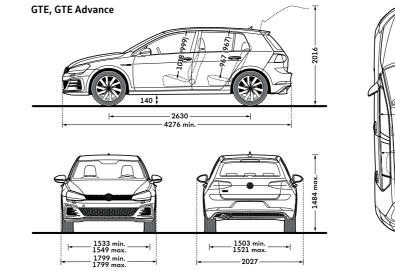




146

144

1469



The new Golf and Golf Estate – Dimensions **75**

Dimensions – Golf Estate.

Exterior dimensions	S, SE, SE Navigation, GT	GTD, GTD BlueLine	R	Alltrack
Length – min., mm	4567	4567	4586	4567
Width – excl. door mirrors – 3-door/5-door min./max., mm	1799/1799	1799/1799	1799/1799	1799/1799
Height – max., mm	1515	1515	1515	1515
Height – opened tailgate/floor, mm	2020	2020	2020	2020
Wheelbase, mm	2620	2620	2620	2629
Turning circle, m	10.9	10.9	10.9	10.9
Interior dimensions				
Effective headroom – front, mm (with sunroof)	1025 (994)	1025 (994)	1025 (994)	1025 (994)
Effective headroom – rear, mm (with sunroof)	980 (972)	980 (972)	980 (972)	980 (972)
Interior width, front – 3-door/5-door, mm	1469	1469	1469	1469
Interior width, rear – 3-door/5-door, mm	1441	1441	1441	1441

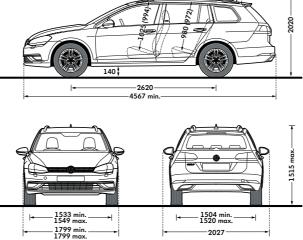
method using 200 x 100 x 50mm blocks

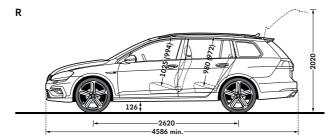
With rear seats upright	605	605	605	605	
With rear seats folded	1620	1620	1620	1620	

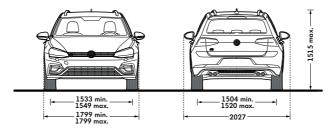
Figures shown are for standard specification models. The addition of certain factory-fitted options and/or accessories may affect some of the dimensions shown.

On illustrations, where arrows and figures are shown inside of the vehicle, the measurements are for interior dimensions. Where arrows and figures are shown outside of the vehicle, the measurements are for exterior dimensions.

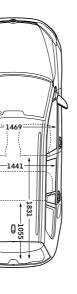
S, SE, SE Navigation, GT











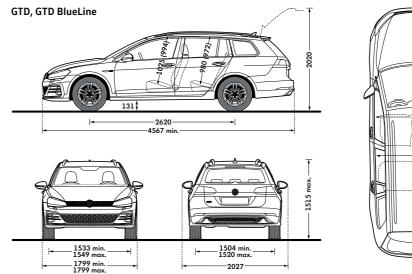
Alltrack

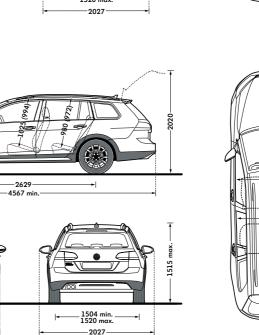
175

- I-----

|→____1533 min. ____→| 1549 max. ____↓ |→____1799 min. ____→| 1799 max.

6







-1441-

CO₂ emissions and VED bands with optional wheels – Golf.

Effect of wheel size on CO₂ emissions and VED Bands

Choosing larger alloy wheels than standard as an option, may result in increased fuel consumption as well as higher CO₂ emissions and subsequently increased Vehicle Excise Duty (VED) band and BIK rates paid by company car drivers may increase. This is due to the fact that larger wheels have both more aerodynamic drag and more mechanical drag, resulting in increased rolling resistance and increased wind resistance. As a result, the VED band that the vehicle falls into may increase from its original VED band when fitted with standard size wheels. In some instances, the recommended 'On the road' retail price paid for the vehicle may increase as a result of the increased VED rate. The chart below shows CO₂ emissions and the related VED bands for vehicles with both standard-fit wheels and larger optional alloy wheels, as well as the change in VED band.

3 and 5-door hatchback range		i 5-door hatchback range		oor hatchback range			CO ₂ emission, g/km*, standard wheels	First year VED £, standard wheels	Optional alloy wheel and size	CO ₂ emission, g/km*, optional alloy wheels	First year VED £, optional wheels	R-Line
S	1.0 ltr TSI	5 speed manual	85	15"	108*	140.00	15" Lyon	108*	140.00			
	1.4 ltr TSI	6 speed manual	125	15"	120*	160.00	15" Lyon	120*	160.00			
	1.4 ltr TSI (5-door)	7 speed auto DSG	125	15"	119*	160.00	15" Lyon	119*	160.00			
	1.6 ltr TDI	5 speed manual	115	15"	106*	140.00	15" Lyon	106*	140.00			
										GTD		
SE	1.0 ltr TSI	6 speed manual	110	16"	109*	140.00	17" Karlskoga, 17" Madrid, 17" Madrid Blue	112*	160.00			
	1.0 ltr TSI (5-door)	7 speed auto DSG	110	16"	107*	140.00	17" Karlskoga, 17" Madrid, 17" Madrid Blue	109*	140.00			
	1.4 ltr TSI	6 speed manual	125	16"	120*	160.00	17" Karlskoga, 17" Madrid, 17" Madrid Blue	122*	160.00			
	1.4 ltr TSI (5-door)	7 speed auto DSG	125	16"	119*	160.00	17" Karlskoga, 17" Madrid, 17" Madrid Blue	121*	160.00	GTD BlueLine		
	1.5 ltr TSI EVO	6 speed manual	130	16"	TBA*†	TBA	17" Karlskoga, 17" Madrid, 17" Madrid Blue	TBA* [†]	TBA			
	1.5 ltr TSI EVO (5-door)	7 speed auto DSG	130	16"	TBA*†	TBA	17" Karlskoga, 17" Madrid, 17" Madrid Blue	TBA* [†]	TBA			
	1.6 ltr TDI	5 speed manual	115	16"	106*	140.00	17" Karlskoga, 17" Madrid, 17" Madrid Blue	109*	140.00			
	1.6 ltr TDI (5-door)	7 speed auto DSG	115	16"	102*	140.00	17" Karlskoga, 17" Madrid, 17" Madrid Blue	105*	140.00	GTI		
	2.0 ltr TDI	6 speed manual	150	16"	109*	140.00	17" Karlskoga, 17" Madrid, 17" Madrid Blue	111*	160.00			
	2.0 ltr TDI (5-door)	7 speed auto DSG	150	16"	114*	160.00	17" Karlskoga, 17" Madrid, 17" Madrid Blue	TBA* [†]	TBA			
SE Navigation	1.0 ltr TSI	6 speed manual	110	16"	109*	140.00	17" Karlskoga, 17" Madrid, 17" Madrid Blue	112*	160.00	GTI PERFORM		
	1.0 ltr TSI (5-door)	7 speed auto DSG	110	16"	107*	140.00	17" Karlskoga, 17" Madrid, 17" Madrid Blue	109*	140.00			
	1.4 ltr TSI	6 speed manual	125	16"	120*	160.00	17" Karlskoga, 17" Madrid, 17" Madrid Blue	122*	160.00			
	1.4 ltr TSI (5-door)	7 speed auto DSG	125	16"	119*	160.00	17" Karlskoga, 17" Madrid, 17" Madrid Blue	121*	160.00	_		
	1.5 ltr TSI EVO	6 speed manual	130	16"	TBA* [†]	TBA	17" Karlskoga, 17" Madrid, 17" Madrid Blue	TBA* [†]	TBA	R		
	1.5 ltr TSI EVO (5-door)	7 speed auto DSG	130	16"	TBA* [†]	TBA	17" Karlskoga, 17" Madrid, 17" Madrid Blue	TBA* [†]	TBA			
	1.6 ltr TDI	5 speed manual	115	16"	106*	140.00	17" Karlskoga, 17" Madrid, 17" Madrid Blue	109*	140.00			
	1.6 ltr TDI (5-door)	7 speed auto DSG	115	16"	102*	140.00	17" Karlskoga, 17" Madrid, 17" Madrid Blue	105*	140.00	* Fuel consumptio the actual fuel co		
	2.0 ltr TDI	6 speed manual	150	16"	109*	140.00	17" Karlskoga, 17" Madrid, 17" Madrid Blue	111*	160.00	† The CO ₂ figure qu Please note: the		
	2.0 ltr TDI (5-door)	7 speed auto DSG	150	16"	114*	160.00	17" Karlskoga, 17" Madrid, 17" Madrid Blue	TBA* [†]	TBA	i lease note. the		

3 and 5-door hatchback	range		Output, PS	Standard wheel size	CO ₂ emission, g/km*, standard wheels	First year VED <i>£,</i> standard wheels	Optional alloy wheel and size	CO ₂ emission, g/km*, optional alloy wheels	First year VED £, optional wheels
GT	1.5 ltr TSI EVO	6 speed manual	150	17"	116*	160.00	17" Karlskoga, 17" Madrid, 17" Madrid Blue, 18" Jurva	116*	160.00
	1.5 Itr TSI EVO (5-door)	7 speed auto DSG	150	17"	114*	160.00	17" Karlskoga, 17" Madrid, 17" Madrid Blue, 18" Jurva	114*	160.00
	1.6 ltr TDI	5 speed manual	115	17"	109*	140.00	17" Karlskoga, 17" Madrid, 17" Madrid Blue, 18" Jurva	109*	140.00
	1.6 ltr TDI (5-door)	7 speed auto DSG	115	17"	105*	140.00	17" Karlskoga, 17" Madrid, 17" Madrid Blue, 18" Jurva	105*	140.00
	2.0 ltr TDI	6 speed manual	150	17"	111*	160.00	17" Karlskoga, 17" Madrid, 17" Madrid Blue, 18" Jurva	111*	160.00
	2.0 ltr TDI (5-door)	7 speed auto DSG	150	17"	117*	160.00	17" Karlskoga, 17" Madrid, 17" Madrid Blue, 18" Jurva	117*	160.00
R-Line	1.5 ltr TSI EVO	6 speed manual	150	17"	116*	160.00	18" Marseille, 18" Sebring, 18" Jurva	116*	160.00
	1.5 ltr TSI EVO (5-door)	7 speed auto DSG	150	17"	114*	160.00	18" Marseille, 18" Sebring, 18" Jurva	114*	160.00
	2.0 ltr TDI	6 speed manual	150	17"	111*	160.00	18" Marseille, 18" Sebring, 18" Jurva	111*	160.00
	2.0 ltr TDI (5-door)	7 speed auto DSG	150	17"	117*	160.00	18" Marseille, 18" Sebring, 18" Jurva	117*	160.00
GTD	2.0 ltr TDI (3-door)	6 speed manual	184	18"	122*	160.00	19" Brescia, 19" Santiago	TBA*†	ТВА
	2.0 ltr TDI (5-door)	6 speed manual	184	18"	125*	160.00	19" Brescia, 19" Santiago	TBA*†	ТВА
	2.0 ltr TDI	7 speed auto DSG	184	18"	124*	160.00	19" Brescia, 19" Santiago	TBA*†	ТВА
GTD BlueLine	2.0 ltr TDI (3-door)	6 speed manual	184	17"	116*	160.00	N/A	N/A	N/A
	2.0 ltr TDI (5-door)	6 speed manual	184	17"	119*	160.00	N/A	N/A	N/A
	2.0 ltr TDI	7 speed auto DSG	184	17"	118*	160.00	N/A	N/A	N/A
GTI	2.0 ltr TSI	6 speed manual	230	18"	148*	200.00	18" Seville Dark Graphite, 19" Brescia, 19" Santiago	148*	200.00
	2.0 ltr TSI (3-door)	6 speed auto DSG	230	18"	145*	200.00	18" Seville Dark Graphite, 19" Brescia, 19" Santiago	145*	200.00
	2.0 ltr TSI (5-door)	6 speed auto DSG	230	18"	148*	200.00	18" Seville Dark Graphite, 19" Brescia, 19" Santiago	148*	200.00
GTI PERFORMANCE	2.0 ltr TSI	6 speed manual	245	18"	148*	200.00	18" Seville Dark Graphite, 19" Brescia, 19" Santiago	148*	200.00
	2.0 ltr TSI (5-door)	6 speed manual	245	18"	150*	200.00	18" Seville Dark Graphite, 19" Brescia, 19" Santiago	150*	200.00
	2.0 ltr TSI	7 speed auto DSG	245	18"	144*	200.00	18" Seville Dark Graphite, 19" Brescia, 19" Santiago	148*	200.00
R	2.0 ltr TSI 4MOTION	6 speed manual	310	18"	180*	800.00	19" Pretoria, 19" Pretoria Black, 19" Spielberg	TBA*†	ТВА
	2.0 ltr TSI 4MOTION (3-door)	7 speed auto DSG	310	18"	160*	500.00	19" Pretoria, 19" Pretoria Black, 19" Spielberg	TBA*†	ТВА
	2.0 ltr TSI 4MOTION (5-door)	7 speed auto DSG	310	18"	163*	500.00	19" Pretoria, 19" Pretoria Black, 19" Spielberg	TBA*†	ТВА

Fuel consumption and CO₂ figures are obtained under standardised EU test conditions (Directive 93/116/EEC). This allows a direct comparison between different manufacturer models but may not represent

the actual fuel consumption achieved in 'real world' driving conditions. More information is available on the Volkswagen website at www.volkswagen.co.uk and at www.dft.gov.uk/vca.

The CO, figure quoted is a provisional figure which has yet to be confirmed. A change to this figure may result in a change to the Manufacturer's Recommended 'On the road' Retail price.

Please note: the increase in VED rate that is payable is in addition to the cost of the optional alloy wheels. Please consult your Volkswagen retailer for full details.

CO ₂ emis	ssions and VED) bands with	optio	onalv	whee	ls – G	olf Estate.						t, PS	ırd size	nission, , standard	ear VED £, Ird wheels	and size	iission, , optional	neels ear VED £, al wheels
Effect of wheel size on CO, emissions and VED Bands								5-door estate range				tanda vheel s	CO ₂ err J/km*,	rirst yo	vheel	02, err J/km*,	irst ye ption		
Choosing larger alloy wheels than standard as an option, may result in increased fuel consumption as well as higher CO ₂ emissions and subsequently increased Vehicle Excise Duty (VED) band and BIK rates paid by company car drivers may increase. This is due to the fact that larger wheels have both more aerodynamic drag and more mechanical drag, resulting in increased rolling resistance and increased wind resistance. As a result, the VED band that the vehicle									SE Navigation	1.0 ltr TSI	6 speed manual	110	16"	112*	160.00	17" Karlskoga, 17" Madrid, 17" Madrid Blue	114*	160.00	
-	-			-	-		il price paid for the vehicle may increase as a result of the				1.0 ltr TSI	7 speed auto DSG	110	16"	110*	140.00	17" Karlskoga, 17" Madrid, 17" Madrid Blue	112*	160.00
	issions and the related VED bands for										1.4 ltr TSI	6 speed manual	125	16"	123*	160.00	17" Karlskoga, 17" Madrid, 17" Madrid Blue	125*	160.00
					σ			_	1.T. 10		1.4 ltr TSI	7 speed auto DSG	125	16"	118*	160.00	17" Karlskoga, 17" Madrid, 17" Madrid Blue	120*	160.00
					n, Idar	ED £	loy size	ona ona	ED f		1.5 ltr TSI EVO	6 speed manual	130	16"	TBA*†	TBA	17" Karlskoga, 17" Madrid, 17" Madrid Blue	TBA*†	ТВА
			PS	'd ize	issic star	ar V d w	al all	issic opti	ar V II wh		1.5 ltr TSI EVO	7 speed auto DSG	130	16"	TBA*†	TBA	17" Karlskoga, 17" Madrid, 17" Madrid Blue	TBA*†	ТВА
5-door estate range			put	ndaı eel s	а е т	eels t ye ndar	ciona eel a	e m , w	t ye iona		1.6 ltr TDI	5 speed manual	115	16"	106*	140.00	17" Karlskoga, 17" Madrid, 17" Madrid Blue	108*	140.00
			Out	Stai	g/k_	who Firs stai	v ho t	g/k g/k	Firs		1.6 ltr TDI	7 speed auto DSG	115	16"	103*	140.00	17" Karlskoga, 17" Madrid, 17" Madrid Blue	105*	140.00
S	1.0 ltr TSI	5 speed manual	85	15"	109*	140.00	15" Lyon	109*	140.00		2.0 ltr TDI	6 speed manual	150	16"	111*	160.00	17" Karlskoga, 17" Madrid, 17" Madrid Blue	113*	160.00
<u> </u>	1.4 ltr TSI	6 speed manual	125	15"	123*	160.00	15" Lyon	123*	160.00		2.0 ltr TDI	7 speed auto DSG	150	16"	114*	160.00	17" Karlskoga, 17" Madrid, 17" Madrid Blue	TBA* [†]	ТВА
	1.4 ltr TSI	7 speed auto DSG	125	15"	118*	160.00	15" Lyon	118*	160.00										
	1.6 ltr TDI	5 speed manual	90	15"	106*	140.00	15" Lyon	106*	140.00	GT	1.5 ltr TSI EVO	6 speed manual	150	17"	116*	160.00	17" Karlskoga, 17" Madrid, 17" Madrid Blue, 18" Jurva	116*	160.00
	1.6 ltr TDI	5 speed manual	115	15"	106*	140.00	15" Lyon	106*	140.00		1.5 ltr TSI EVO	7 speed auto DSG	150	17"	114*	160.00	17" Karlskoga, 17" Madrid, 17" Madrid Blue, 18" Jurva	114*	160.00
	1.0101101	5 Speed Mandal	115	15	100	140.00	15 Lyon	100	140.00		1.6 ltr TDI	5 speed manual	115	17"	109*	140.00	17" Karlskoga, 17" Madrid, 17" Madrid Blue, 18" Jurva	109*	140.00
SE	1.0 ltr TSI	6 speed manual	110	16"	112*	160.00	17" Karlskoga, 17" Madrid, 17" Madrid Blue	114*	160.00		1.6 ltr TDI	7 speed auto DSG	115	17"	106*	140.00	17" Karlskoga, 17" Madrid, 17" Madrid Blue, 18" Jurva	106*	140.00
<u></u>	1.0 ltr TSI	7 speed auto DSG	110	16"	112	140.00	17" Karlskoga, 17" Madrid, 17" Madrid Blue	112*	160.00		2.0 ltr TDI	6 speed manual	150	17"	113*	160.00	17" Karlskoga, 17" Madrid, 17" Madrid Blue, 18" Jurva	113*	160.00
	1.4 ltr TSI	6 speed manual	125	16"	123*	160.00	17" Karlskoga, 17" Madrid, 17" Madrid Blue	125*	160.00		2.0 ltr TDI	7 speed auto DSG	150	17"	117*	160.00	17" Karlskoga, 17" Madrid, 17" Madrid Blue, 18" Jurva	TBA*†	ТВА
	1.4 ltr TSI	7 speed auto DSG	125	16"	118*	160.00	17" Karlskoga, 17" Madrid, 17" Madrid Blue	120*	160.00										
	1.5 ltr TSI EVO	6 speed manual	125	16"	TBA*†	TBA	17" Karlskoga, 17" Madrid, 17" Madrid Blue	TBA*†	 TBA	Alltrack	2.0 ltr TDI 4MOTION	6 speed manual	150	17"	133*	200.00	18" Kalamata	133*	200.00
	1.5 ltr TSI EVO	7 speed auto DSG	130	16"	TBA*†	TBA	17" Karlskoga, 17" Madrid, 17" Madrid Blue	TBA *†	TBA		2.0 ltr TDI 4MOTION	7 speed auto DSG	184	17"	137*	200.00	18" Kalamata	TBA*†	ТВА
	1.6 ltr TDI	5 speed manual	115	16"	106*	140.00	17" Karlskoga, 17" Madrid, 17" Madrid Blue	108*	140.00										
	1.6 ltr TDI	7 speed auto DSG	115	16"	103*	140.00	17" Karlskoga, 17" Madrid, 17" Madrid Blue	105*	140.00	GTD	2.0 ltr TDI	6 speed manual	184	18"	124*	160.00	N/A	N/A	N/A
	2.0 ltr TDI			16"	105	140.00	17" Karlskoga, 17" Madrid, 17" Madrid Blue	103	140.00		2.0 ltr TDI	7 speed auto DSG	184	18"	125*	160.00	N/A	N/A	N/A
	2.0 ltr TDI	6 speed manual	150	16"	111*	160.00	17" Karlskoga, 17" Madrid, 17" Madrid Blue	TBA*†											
	2.0 Itt 101	7 speed auto DSG	150	10	114*	100.00	17 Kaliskoga, 17 Mauriu, 17 Mauriu Blue	I BA*1	TBA	GTD BlueLine	2.0 ltr TDI	6 speed manual	184	17"	124*	160.00	N/A	N/A	N/A
											2.0 ltr TDI	7 speed auto DSG	184	17"	125*	160.00	N/A	N/A	N/A
										D	2.0 ltr TSI 4MOTION	7 speed auto DSG	310	18"	164*	500.00	19" Pretoria, 19" Pretoria Black, 19" Spielberg	TBA* †	ТВА
										n	2.01013141001010	/ speed auto D30	210	10	104	500.00	17 TELOHA, 17 FIELOHA BIACK, 17 Spielberg	IDA '	IDA

* Fuel consumption and CO₂ figures are obtained under standardised EU test conditions (Directive 93/116/EEC). This allows a direct comparison between different manufacturer models but may not represent

the actual fuel consumption active dia interval world' driving conditions. More information is available on the Volkswagen website at www.vdkswagen.co.uk and at www.dft.gov.uk/vca. † The CO₂ figure quoted is a provisional figure which has yet to be confirmed. A change to this figure may result in a change to the Manufacturer's Recommended 'On the road' Retail price. Please note: the increase in VED rate that is payable is in addition to the cost of the optional alloy wheels. Please consult your Volkswagen retailer for full details.

Volkswagen service.

Exclusions and terms and conditions apply to all warranties and plans listed. For pricing and further details of Volkswagen Warranties and Service Plans, please consult your authorised Volkswagen retailer or repairer, or visit www.volkswagen.co.uk

The Volkswagen Warranty

Three-year Warranty

All Volkswagen passenger cars come with a three-year/60,000 miles warranty, which protects your car against the failure of most technical and electrical components due to manufacturing defects. This comprises a two-year manufacturer's warranty with unlimited mileage plus a further one-year/60,000 miles (whichever is soonest) Retailer Warranty¹. Should the mileage exceed 60,000 miles within the first two years, the manufacturer's two-year warranty will still be valid. Full details of the three-year warranty are available from your authorised Volkswagen retailer or repairer.

Body Protection Warranty

The internal body sections and panels of the Golf and Golf Estate are covered against rusting through from the inside for 12 years. Naturally, the vehicle must be cared for in compliance with the manufacturer's operating instructions. Please consult your authorised Volkswagen retailer or repairer for full warranty details.

Three-year Paintwork Warranty

This latest paintwork warranty, pioneered by Volkswagen, provides you with cover on a new car. Naturally, during the warranty period the car must be cared for in compliance with the manufacturer's operating instructions. Any paintwork defects, as a result of the manufacturing process, will be rectified without charge

Approved Accessories

A comprehensive range of accessories from alloy wheels to carpet mats is available to complement the factory-fitted option list. Volkswagen approved accessories purchased from and fitted by your authorised Volkswagen retailer at the point of vehicle sale will also benefit from the three-year vehicle warranty.

Extended Warranty

If you order the Volkswagen Extended Warranty as an option when buying your new Golf and Golf Estate then you get the 100% Volkswagen Warranty and you can continue to enjoy comprehensive Volkswagen protection against many unforeseeable repair costs. Designed to your needs, you can purchase an extra one or two year's warranty up to a maximum of five years or 90,000 miles.

Service Intervals

Volkswagen is pleased to offer you a choice on how your Volkswagen is serviced. The appropriate selection is entirely dependent on how the car is likely to be driven and its general use. To help you identify which type of service would be most suitable, please refer to the following guide.

The Fixed Service is recommended for vehicles that will cover less than 10,000 miles in 12 months and if the vehicle is likely to be used in the following way:

- Predominantly urban driving, short journeys with frequent cold starts.
- Activities regularly producing high engine loading, e.g. frequent hill climbs, driving with vehicle fully loaded and towing.

 Uneconomical driving style using high rpms with heavy acceleration and heavy braking. The service intervals for the Fixed Service are as follows:

- Oil change service After 1 year or 10,000 miles (15,000km), whichever is soonest.
- Inspection service² First after 2 years or 20,000 miles (30,000km), then every one year or 20,000 miles (30.000km), whichever is soonest.

The Flexible Service is recommended for vehicles with daily mileage of more than 25 miles where the vehicle is driven regularly mainly on longer distance journeys. The vehicle is driven mainly at a constant speed with minimum vehicle and engine loading, minimal towing and driven in an economical manner. With the Flexible Service the vehicle can cover anywhere between 10,000³ and a maximum of 20,000³ miles or 24 months (whichever is soonest) between oil changes.

The service intervals for the Flexible Service are as follows:

- Oil change service According to flexible service interval display (after 2 years at the latest).
- Inspection service² First after 2 years or 20,000 miles (30,000km), then every one year or 20,000 miles (30,000km), whichever is soonest.

The up! model is only available with the Fixed Service schedule. Please consult your authorised Volkswagen retailer or repairer for advice and full details.

Please note: If you purchase a Volkswagen Fixed Price Service Plan your vehicle will follow the Fixed Service schedule.

Volkswagen Insurance⁴

We want you to start enjoying your new car from day one and thanks to Volkswagen free 5 day insurance, you can. Call free on 0330 303 6930 (lines are open Monday to Friday 8am – 9pm and Saturday 9am – 5pm), provide a few details and a cover note will be sent to your retailer. They will then tax your car and you can drive it away.

- 2 The inspection service first at 3 years (or 40.000 miles) and then every second year (or 40.000 miles) has additional workscope.
- 3 The guoted mileage is based on a conversion from kilometres and is therefore unlikely to exceed circa 18,000 miles between oil changes.

4 Volkswagen Financial Services is a trading name of Volkswagen Financial Services (UK) Limited ('VWFS UK'). Registered in England and Wales number: 2835230. Registered Office: Brunswick Court, Yeomans Drive, Blakelands, Milton Keynes MK14 5LR. Financial and consumer credit services are provided by VWFS UK. Annual insurance credit is provided by Ageas Retail Limited. Volkswagen Motor Insurance from VWFS UK is sold and administered by Ageas Retail Limited, registered in England and Wales

number: 1324965 Registered Office: Ageas House, Hampshire Corporate Park, Templars Way, Eastleigh, Hampshire SO53 3YA. VWFS UK and Ageas Retail Limited are not part of the same corporate group.

Get three years' Volkswagen Ensurance cover for free. Another great benefit of being a Volkswagen driver. If your Volkswagen was damaged in an accident, wouldn't you want it fixed by a Volkswagen trained technician using only genuine Volkswagen parts? Ensurance is Volkswagen's accident and repair cover which does exactly that. It works alongside your main comprehensive motor insurance policy no matter who you are insured with, to make sure you get the quality repair and service you would want. If you're involved in an accident or your car is stolen, just one call to us and we'll look after your claim from start to finish ensuring your Volkswagen is restored to the highest standard. Activate your cover and benefit from:

- A dedicated Claims Manager who will manage your claim from start to finish, liaising with your insurer and the repairer so you don't have to.

Volkswagen Finance⁶

- Hire purchase
- Lease purchase
- Finance lease Contract hire

Fuel consumption and CO₂ Emissions

Fuel consumption and CO₂ figures are obtained under standardised EU test conditions (Directive 93/116/EEC). The specifications contained in this brochure are for information purposes only and are subject to change. This allows a direct comparison between different manufacturer models but may not represent the actual fuel consumption achieved in 'real world' driving conditions. More information is available on the Volkswagen website with any change in specification. Please check model availability and full specification details with at www.volkswagen.co.uk and at www.dft.gov.uk/vca. The weight of a vehicle will influence the level of CO₂ your authorised Volkswagen retailer prior to ordering. emissions it produces; as a result, vehicles with higher levels of specification and factory-fitted options may Note: we would like to advise you that telephone calls to Volkswagen Customer Care may be monitored emit higher levels of CO₂. Choosing larger alloy wheels than those fitted as standard may result in increased fuel and recorded as part of our training and quality assurance processes. All our monitoring and recording processes consumption as well as higher CO₂ emissions and subsequently an increased Vehicle Excise Duty (VED) band. meet Oftel regulations. BIK rates paid by company car drivers may also increase. In some instances, the recommended 'On the road' retail price paid for a vehicle may increase as a result of the increased VED rate. CO₂ is the main greenhouse gas 5 Ensurance from Volkswagen Financial Services is sold and administered by Lawshield UK Limited, registered in England number: 3360532 responsible for global warming. The specifications contained in this brochure are for information purposes only (registered office: Lawshield House, 850 Ibis Court, Lakeside Drive, Centre Park, Warrington, Cheshire WA1 1RL) and underwritten by UK General Insurance Limited on behalf of Ageas Insurance Limited, registered in England number: 354568 (registered office: Ageas House, and are subject to change.

Volkswagen Ensurance⁵

- A guarantee that your Volkswagen will be repaired by a Volkswagen approved repairer
- and Volkswagen trained technicians, using only genuine Volkswagen parts and paints.
- Help to recover any uninsured losses using our Legal Expenses Cover.
- Online claims tracking so you can keep up to date with the status of any claim.
- Volkswagen Ensurance is free to all Volkswagen customers for three years and it only takes a minute
- to get cover. To find out more and to activate your cover, visit volkswagen-ensurance.co.uk

Volkswagen Finance specialises in providing funding solutions for Volkswagen drivers. Whether your Volkswagen is for private or business use, you can choose from a range of funding options.

- Solutions a Personal Contract Plan

With all Volkswagen Finance products you can choose a fixed-cost maintenance plan to help you budget for your servicing and maintenance costs. No matter what finance product you choose, your local Volkswagen retailer will be able to provide you with a personalised quote that could meet your budget and vehicle needs.

Volkswagen Roadside Assistance

Every new car is registered for Volkswagen Roadside Assistance for one year except the Touareg which is registered for three years. This provides vehicle roadside and home recovery in the unlikely event of a breakdown in the UK and Europe (subject to conditions). Volkswagen Roadside Assistance can also be purchased for subsequent years. Exclusions and terms and conditions apply. For pricing and further details of Volkswagen Roadside Assistance, please consult your authorised Volkswagen retailer, or visit www.volkswagen.co.uk

Eight-year Battery Warranty

1. A guarantee for eight years or 99,360 miles/160,000km (whichever is soonest), on all material or manufacturing defects.

2. Gradual reduction in battery capacity over times is integral to the nature of the component, and does not represent a defect under the terms of this guarantee, as long as the reduction in capacity is not in excess of the value specified for this vehicle in the owner's manual.

3. The guarantee on high voltage batteries does not apply if the defect has been caused by the battery not being used, handled or maintained as described in the owner's manual. This applies in particular to charging the battery.

4. With the exception of the warranty term, all warranty conditions stipulated by the Volkswagen retailer selling the vehicle (prerequisites, criteria for freedom from defects, exclusions, settlement of claims, entry into force and start of extended warranty term, scope of application etc.) also apply to the high voltage battery.

Volkswagen Golf GTE Specialist Retailer Network

Golf GTE is only available for sale through an authorised specialist Volkswagen retailer. These retailers have the ability to provide the highest levels of service when purchasing your Golf GTE. For details of your nearest authorised specialist Volkswagen retailer, please visit volkswagen.co.uk for more details.

Tax Free Sales

For full details, please contact your authorised Volkswagen retailer.

Please note:

Some illustrations in this brochure do not necessarily reflect UK specifications and may not be available. In particular, controls and some items of equipment are positioned differently for the UK. If you require any specific feature, you must consult your authorised Volkswagen retailer who is regularly updated

¹ All warranty work must be completed by an authorised Volkswagen retailer or repairer.

Tollgate, Eastleigh, Hampshire SO53 3YA).

⁶ Finance is available to 18s and over, subject to status. Terms and conditions apply. Volkswagen Finance.

The new Golf and Golf Estate

Volkswagen Information Service. Telephone: 0800 333 666 Internet: www.volkswagen.co.uk © Volkswagen Group United Kingdom Limited 2017. Issue: 5 July 2017.





