

# **The Sharan**



## The Sharan. At home wherever you are.

As you'd expect, the Sharan is stylish, spacious and practical. Flexible easy folding seats, convenient sliding doors and contemporary new upholsteries provide an elegant interior, with seats as comfortable as your favourite sofa. And, with high quality materials and a wealth of refinements enhancing the driving experience like never before, this is home comfort on a whole new level.



Front cover model shown is Sharan SEL with optional 18" 'Marseille' alloy wheels, Xenon dipped beam headlights and metallic paint.



Model shown is Sharan SEL with optional 18" 'Marseille' alloy wheels, Xenon dipped beam headlights and metallic paint.



01 The three rows of seats are as comfortable as they look and every bit as luxurious, thanks to the choice of stylish upholstery. If you want to create an illusion of more space, you can always extend upwards with the electrically operated panoramic sliding sunroof allowing the view and fresh air to flood in. Standard on SEL and optional on S and all SE models.

**02** The refreshed exterior includes eye-catching rear light clusters, adding a touch of elegance to the exterior of the Sharan. Image shown features optional 18 inch 'Marseille' alloy wheels, available on all SE and SEL models and metallic paint.

# **Multimedia**

The Sharan's intuitive touch-screen displays and state-of-the-art technology can now feature Car-Net 'App-Connect'. Available as an option, 'App-Connect' enables you to display and operate certified smartphone apps via USB connection on the infotainment system, enhancing your driving experience still further.

Car-Net 'App-Connect' is optional on all models.



**01** The **Composition Media system** is equipped with a 6.5 inch colour touch-screen that displays the DAB digital radio information, title and cover art display and, for compatible Android smartphones, the SMS functionality which allows you to read, compose and send SMS messages using the touch-screen display while the vehicle is stationary. Bluetooth telephone and audio connection now allows simultaneous pairing of two compatible mobile devices<sup>1</sup>, while the MDI (Multi Device Interface) via USB connection for compatible products, SD card reader and single CD player allows music playback from MP3, WMA and AAC files through eight speakers with 4 x 20 watt output. Standard on S and SE models.





02 Optional Car-Net 'App-Connect'<sup>2</sup> combines three innovative technologies that allow you to bring compatible smartphone apps onto your infotainment system's touch-screen: the established 'MirrorLink'<sup>™</sup> apps, the 'CarPlay' function from Apple, and the 'Android Auto' function from Google. As such, Volkswagen were the first manufacturer to offer a choice of three interfaces to connect your smartphone. This means you no longer have to be without the practical assistance of your smartphone even when you're behind the wheel – simply connect your compatible smartphone to your car via USB connection and the system will allow display and operation of certified apps while driving, including audio and voice control - if supported by the app. Volkswagen apps such as 'Think Blue. Trainer.', 'Shared Audio', 'Drive & Track' or 'My Guide' can help make your journey more pleasant and interesting, providing useful tips about handling your car, parking opportunities and even where to find the nearest café. Optional on all models. Images shown feature Discover Navigation touch-screen navigation/radio system, standard on SE Nav and SEL models and optional on S models.

Devices must be Bluetooth HFP (Hands Free Profile) compatible. please contact your authorised Volkswagen retailer for specific phone compatibility.

Only operable in conjunction with compatible smartphones including iPhone 5, 6 and 7. Volkswagen apps are only available with 'MirrorLink'<sup>™</sup> compatible smartphones. Please consult www.volkswagen.co.uk to check smartphone compatibility.


> 03 The Discover Navigation touch-screen navigation/radio system with Car-Net 'Guide and Inform'<sup>3</sup> builds upon the impressive Composition Media system, but with additional features enabling you to easily manage not only your music, but also navigation data and a broad range of vehicle information. The system offers preloaded European navigation data, branded points of interest, dynamic navigation based on TMC+, three route options (Fast, Short, Eco), Speed Limit Display<sup>4</sup>, 2D/3D map view, Volkswagen Media Control<sup>5</sup>, which allows remote control of the infotainment system via smartphone or tablet and 3-years' Car-Net 'Guide and Inform'<sup>3</sup> access providing online access to a range of useful information such as traffic, fuel pricing, parking space availability, weather and news feeds. Standard on SE Nav and SEL models and optional on S models.



3 Car-Net 'Guide and Inform' services are accessed via a compatible mobile device. Please see www.volkswagen.co.uk for more information. The use of 'Guide and Inform' services entails exchanging large volumes of data. As such, we strongly recommend that you sign-up for a flat rate data plan with your mobile network provider. After the initial 3-year Car-Net contract, an annual subscription is chargeable for the continuation of Car-Net 'Guide and Inform' services. 4 Speed Limit Display only reflects national speed limits and does not show temporary speed limit restrictions, or where permanent changes to speed limits are made in-between map updates. 5 Only operable in conjunction with compatible tablets and smartphones including iPhone 5, 6 and 7. Please see www.volkswagen.co.uk to check smartphone compatibility.

# Driver's assistance systems

The Sharan is equipped with a wealth of technological refinements, designed to increase comfort and provide driver assistance on every journey.



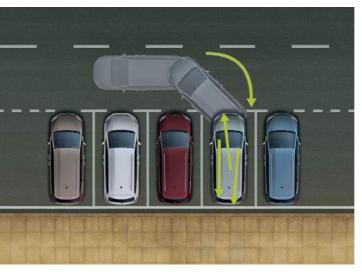




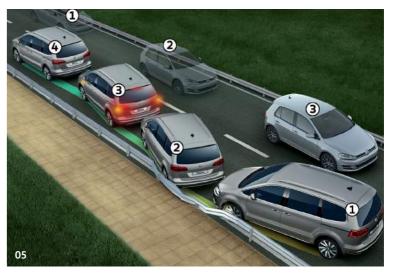
01 Front Assist with City emergency braking system and speed limiter cleverly monitors the traffic situation in front of your car, warning you when you get too close to a vehicle and even boosts brake pressure to help to try and avoid a collision. Standard on all SE and SEL models.


02 The rear-view camera helps you to reverse park, giving you a clear view to the rear of your vehicle via the vehicle's infotainment system display. Thanks to the high resolution detail, even small obstacles such as kerbs can be clearly recognised and avoided. Optional on all models. Image shown features Discover Navigation touch-screen navigation/radio system, standard on SE Nav and SEL models and optional on S models.

03 Side scan makes motorway driving safer by helping to prevent accidents when you want to change lanes. The radar system monitors the areas to the left and right of the car and up to 50 metres behind it, and should it detect a potentially hazardous situation, it warns you by means of flashing warning lights in the door mirror housing. Optional on all SE and SEL models.



04 The 'Park Assist' system not only makes parallel parking easier, but also helps you reverse park into a space at 90 degrees to the kerb. Using ultrasonic parking sensors, Park Assist will detect a parking space large enough for either bay or parallel parking. Once the vehicle is in reverse, all the driver has to do is operate the accelerator and brake, and keep a lookout, while the Sharan steers itself into its chosen space. Optional on all SE and SEL models. Optional Park Assist which also includes front and rear parking sensors is available on S models.





05 The Automatic Post-Collision Braking System. Supported by the airbag sensors, the Automatic Post-Collision Braking System automatically initiates braking after the vehicle suffers a collision. The system brakes for as long as necessary to reduce the speed of the vehicle to around 6mph in order to prevent or help minimise the severity of subsequent collisions. Standard on all models.

06 Adaptive Cruise Control (ACC), including Front Assist radar sensor controlled distance monitoring system, City emergency braking system, cruise control and speed limiter offers you intelligent control of your driving speed by automatically adjusting acceleration and braking. Whether around town or on the motorway, the system will adjust your speed to that of the vehicle in front, keep your specified distance, warn if you are approaching too fast and, in an emergency situation, generate enough braking force to help reduce the severity of a collision or even possibly prevent the collision entirely. Standard on SEL models.

Images shown are for illustration purposes only and may not necessarily reflect UK specification.

## Wheels

It's all about personal taste. A choice of eye-catching alloy wheels allows you to add a touch of individuality to your Sharan.



01 6½J x 16" steel wheels and full size wheel trims with 205/60 R16 self-sealing tyres. Standard on S models.

**02** 'Memphis'  $6\%J \times 16$ " alloy wheels with 215/60 R16 self-sealing tyres and anti-theft wheel bolts. Standard on all SE and optional on S models.

**03** 'Sydney' 7J x 17" alloy wheels with 225/50 R17 self-sealing tyres and anti-theft wheel bolts. Standard on SEL models.

**04** 'Jacarta' 6'/<sub>3</sub>J x 16" alloy wheels with 215/60 R16 tyres and anti-theft wheel bolts. Optional on all SE models.

**05** 'Stratford' 7J x 17" alloy wheels with 225/50 R17 tyres and anti-theft wheel bolts. Optional on all SE and SEL models.

**06** 'Jarama' 7J x 17" alloy wheels with 225/50 R17 tyres and anti-theft wheel bolts. Optional on S, all SE and SEL models.

**07** 'Marseille' 7½J x 18" alloy wheels with 225/45 R18 tyres, anti-theft wheel bolts and sports suspension (lowered by approximately 15mm). Optional on all SE and SEL models.

**08** 'Toulon' 7½J x 18" alloy wheels with 225/45 R18 tyres, anti-theft wheel bolts and sports suspension (lowered by approximately 15mm). Optional on all SE and SEL models.

Please note, the addition of larger optional wheels may result in a higher CO<sub>2</sub> emission figure and change in VED band, and subsequently an increase in the Manufacturer's Recommended 'On the road' Retail price. Please see page 20 for full details. Models shown feature optional metallic paint.













## Paint



S SE SEL



S SE SEL



S SE SEL



S SE SEL



S SE SEL



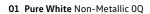
S SE SEL



S SE SEL



S SE SEL



02 Urano Grey Non-Metallic 5K

03 Reflex Silver Metallic 8E

- 04 Atlantic Blue Metallic H7
- 05 Aztec Gold Metallic I2
- 06 White Silver Metallic K8
- 07 Dark Oak Brown Metallic P0
- 08 Indium Grey Metallic X3
- 09 Deep Black Pearl Effect 2T
- 10 Crimson Red Premium Signature 5P





Standard Optional

S | S SE | SE/SE Nav SEL | SEL

Images shown feature optional 18" 'Marseille' alloy wheels.





S SE SEL



Please note: Colour range is reproduced for illustration purposes only. Actual on-car colours may vary from those shown, as print processes do not allow exact reproduction of the paint colours.

## Upholstery



Standard on S models 01 'Campus' cloth Titan Black BY

Standard on all SE models 02 'Stripes' cloth Titan Black BY 03 'Stripes' cloth Palladium Grey BW

Standard on SEL models

04 Alcantara seat centre section with 'Vienna' leather\* side bolsters Titan Black BY 05 Alcantara seat centre section with 'Vienna' leather\* side bolsters Palladium Grey BW 06 Alcantara seat centre section with 'Vienna' leather\* side bolsters Cornsilk Beige XU

Optional on all SE and SEL models 07 'Vienna' leather\* Titan Black BY 08 'Vienna' leather\* Bonanza/Titan Black UU

\* Some parts of leather interior will contain artificial leather.

Please note: Swatches reproduced for illustration purposes only. Actual upholstery colours may vary from those shown, as print processes do not allow exact reproduction of the upholstery colours.

## Combinations



(Computed alath	Carpet	Dashboard	Pure White OQ Non-Metallic*	Urano Grey 5K Non-Metallic	Reflex Silver 8E Metallic*	Atlantic Blue H7 Metallic*	Aztec Gold 12 Metallic*	White Silver K8 Metallic*	Dark Oak Brown PO Metallic*	Indium Grey X3 Metallic*	Deep Black 2T Pearl Effect*	Crimson Red 5P Premium Signature*
'Campus' cloth Standard on S models												
Titan Black BY	Titan Black	Titan Black/Titan Black	•	•	٠	٠	•	•	•	•	٠	•
'Stripes' cloth												
Standard on all SE models												
Titan Black BY	Titan Black	Titan Black/Titan Black	•	•	•	•	•	•	•	•	•	•
Palladium Grey BW	Titan Black	Titan Black/Palladium Grey	•	•	•	•	•	•	•	•	•	•
Alcantara seat centre section with 'Vienna' lea	ther* side bolsters											
Standard on SEL models												
Titan Black BY	Titan Black	Titan Black/Titan Black	•	•	•	•	•	•	•	•	•	•
Palladium Grey BW	Titan Black	Titan Black/Palladium Grey	٠	•	•	•	•	•	•	•	•	•
Cornsilk Beige XU	Titan Black	Titan Black/Cornsilk Beige	•	•	•	•	•	•	•	•	٠	•
'Vienna' leather*†												
Optional on all SE and SEL models												
Titan Black BY	Titan Black	Titan Black/Titan Black	0	0	0	0	0	0	0	0	0	0
Bonanza/Titan Black UU	Titan Black	Titan Black/Titan Black	0	0	0	0	0	0	0	0	0	_

Pure White non-metallic, metallic, pearl effect and premium signature paints, and leather upholstery are optional at extra cost.
Some parts of leather interior will contain artificial leather.
Standard O Optional at extra cost - Not available.

## Technical specification

	S, SE, SE Nav 1.4 ltr TSI 150 PS	S 2.0 ltr TDI SCR 115 PS	S, SE, SE Nav 2.0 Itr TDI SCR 150 PS	SEL 2.0 ltr TDI SCR 150 PS	SE, SE Nav 2.0 ltr TDI SCR 184 PS	SEL 2.0 ltr TDI SCR 184 PS		S, SE, SE Nav 1.4 ltr TSI 150 PS	S 2.0 ltr TDI SCR 115 PS	S, SE, SE Nav 2.0 ltr TDI SCR 150 PS	SEL 2.0 ltr TDI SCR 150 PS	SE, SE Nav 2.0 Itr TDI SCR 184 PS	SEL 2.0 ltr TDI SCR 184 PS
Engine							Performance						
Engine type	4 cylinder petrol	4 cylinder diesel	4 cylinder diesel	4 cylinder diesel	4 cylinder diesel	4 cylinder diesel	Top speed, mph (km/h),						
Cubic capacity, ltrs/cc	1.4/1395	2.0/1968	2.0/1968	2.0/1968	2.0/1968	2.0/1968	where the law permits						
Max. output, PS <sup>(01)</sup> /kW	150/110	115/85	150/110	150/110	184/135	184/135	Manual gearbox	124 (200)	114 (184)	124 (200)	124 (200)	136 (215)	136 (215)
at rpm	5000-6000	3500	3500	3500	3500-4000	3500-4000	Automatic DSG gearbox	123 (198)	-	123 (198)	123 (198)	132 (213)	132 (213)
Max. torque, lbs.ft/Nm	185/250	207/280	251/340	251/340	280/380	280/380	Acceleration, secs 0 – 62mph						
at rpm	1500-3500	1750-3000	1750-3000	1750-3000	1750-3000	1750-3250	Manual gearbox	9.9	12.6	10.3	10.3	8.9	8.9
Gearbox	6-spd manual	6-spd manual	6-spd manual	6-spd manual	6-spd manual	6-spd manual	Automatic DSG gearbox	9.9	-	10.3	10.3	8.9	8.9
	6-spd auto DSG	_	6-spd auto DSG	6-spd auto DSG	6-spd auto DSG	6-spd auto DSG	ABI insurance group, 1 - 50	19E, 20E, 20E	15E	19E, 19E, 20E	18E	23E, 23E	21E
Weights, kgs							<b>Environmental information</b>						
Manual gearbox:							Fuel grade, minimum	Unleaded, 95 RON	Diesel <sup>(04)</sup>	Diesel <sup>(04)</sup>	Diesel <sup>(04)</sup>	Diesel <sup>(04)</sup>	Diesel <sup>(04)</sup>
Unladen weight <sup>(02)</sup>	1703	1772	1772	1772	1800	1800	Fuel tank capacity, galls/ltrs <sup>(05)</sup>	15/70	15/70	15/70	15/70	15/70	15/70
Gross vehicle weight	2300	2390	2390	2390	2400	2400	Official fuel consumption						
Payload <sup>(02)</sup>	672	693	693	693	675	675	manual gearbox,						
Axle load limit: Front	1190	1260	1260	1260	1290	1290	mpg/ltr per 100km <sup>(06)</sup>						
Rear	1160	1180	1180	1180	1160	1160	Urban	35.3/8.0 (06)	47.1/6.0 <sup>(06)</sup>	47.1/6.0 <sup>(06)</sup>	46.3/6.1 (06)	42.2/6.7 (06)	42.2/6.7 (06)
Automatic DSG gearbox:							Extra-urban	50.4/5.6 (06)	62.8/4.5 (06)	62.8/4.5 (06)	61.4/4.6 (06)	62.8/4.5 (06)	62.8/4.5 <sup>(06)</sup>
Unladen weight <sup>(02)</sup>	1717	-	1793	1793	1804	1804	Combined	43.5/6.5 (06)	56.5/5.0 (06)	56.5/5.0 (06)	55.4/5.1 <sup>(06)</sup>	53.3/5.3 (06)	53.3/5.3 (06)
Gross vehicle weight	2310	-	2410	2410	2400	2400	Official fuel consumption						
Payload <sup>(02)</sup>	668	-	692	692	671	671	automatic DSG gearbox,						
Axle load limit: Front	1200	_	1280	1280	1290	1290	mpg/ltr per 100km <sup>(06)</sup>						
Rear	1160	-	1180	1180	1160	1160	Urban	34.9/8.1 (06)	-	47.9/5.9 (06)	47.9/5.9 (06)	45.6/6.2 (06)	44.8/6.3 (06)
							Extra-urban	47.9/5.9 (06)	_	60.1/4.7 (06)	60.1/4.7 (06)	58.9/4.8 (06)	57.6/4.9 <sup>(06)</sup>
Trailer load limits, kgs <sup>(03)</sup>							Combined	42.2/6.7 (06)	-	54.3/5.2 (06)	54.3/5.2 (06)	53.3/5.3 (06)	52.3/5.4 <sup>(06)</sup>
Braked 12% incline:							Official CO <sub>2</sub> emission, g/km						
Manual gearbox	1800	2000	2200	2200	2200	2200	Manual gearbox <sup>(06)</sup>	150 (06)	130 (06)	130 <sup>(06)</sup>	132 (06)	138 (06)	139 (06)
Automatic DSG gearbox	1800	-	2200	2200	2200	2200	Automatic DSG gearbox <sup>(06)</sup>	156 (06)	-	136 (06)	137 (06)	140 <sup>(06)</sup>	141 (06)
Unbraked:							Emission class	EURO 6	EURO 6	EURO 6	EURO 6	EURO 6	EURO 6
Manual gearbox	750	750	750	750	750	750	Noise, dB						
Automatic DSG gearbox	750	_	750	750	750	750	Manual gearbox	72.0	71.0	72.0	72.0	72.0	72.0
Towbar load limit	100	100	100	100	100	100	Automatic DSG gearbox	69.0	-	69.0	69.0	70.0	70.0
Max. roof load	100	100	100	100	100	100	SCR (Selective Catalytic Reduction) requires AdBlue	nlesse see none 21 or visit www.volkswon	an couk/technology/adblue for more de	tails			

SCR (Selective Catalytic Reduction) requires AdBlue®, please see page 21 or visit www.volkswagen.co.uk/technology/adblue for more details.

## Technology

## Technical specification notes

- 01) The maximum power output figures are guoted in PS (or Pferdestärke, which is the metric equivalent of horsepower). To convert from metric to imperial horsepower, divide the PS figure by 1.0139.
- 02) Figures are calculated in accordance with manufacturer's criteria. The individual unladen weight depends on the specification of the vehicle, this then reduces the possible payload accordingly. The unladen weight and payload both include the fuel tank 90% full, driver (68kg) and luggage (7kg) in line with EU directive 95/48.
- 03) With increasing altitude the engine performance diminishes. From 1,000m above sea level and for every 1,000m thereafter 10% of the vehicle/trailer weight (trailer weight + gross vehicle weight) must be deducted
- 04) The use of 100% RME and FAME (bio diesel) is not possible. Forecourt diesel with up to 7% bio diesel content, adhering to standard BS EN 590, can be used in diesel engines. The use of ethanol in forecourt petrol meeting BS EN 228 is allowable.
- 05) The size of the fuel tank is approximate and therefore it may be possible to add a greater amount of fuel than the size of the tank specified, due to the space in the filler neck.
- 06) Fuel consumption and CO<sub>2</sub> figures are obtained under standardised EU test conditions (Directive 93/116/ EEC). This allows a direct comparison between different manufacturer models but may not represent the actual fuel consumption achieved in 'real world' driving conditions. More information is available on the Volkswagen website at www.volkswagen.co.uk and at www.dft.gov.uk/vca. The weight of a vehicle will influence the level of  $CO_2$  emissions it produces; as a result, vehicles with higher levels of specification and factory-fitted options may emit higher levels of CO<sub>2</sub>. Choosing larger alloy wheels than those fitted as standard may result in increased fuel consumption as well as higher CO<sub>2</sub> emissions and subsequently an increased Vehicle Excise Duty (VED) band. BIK rates paid by company car drivers may also increase. In some instances, the recommended 'On the road' retail price paid for a vehicle may increase as a result of the increased VED rate. CO<sub>2</sub> is the main greenhouse gas responsible for global warming. The specifications contained in this brochure are for information purposes only and are subject to change.

## Transmission

- Electronic differential lock, combined with a hydraulically operated single-plate dry clutch with asbestosfree lining via a six manual or six and seven speed automatic DSG gearbox
- Front wheel drive through asbestos-free single-plate dry clutch. Hydraulic clutch-mechanism. Six speed manual or six speed automatic DSG gearbox with double joint half axles (wet clutch on six speed DSG models)

## Running gear

- ESC (Electronic Stability Control) including EDL (Electronic Differential Lock), ASR (Traction Control), EDTC (Engine Drag Torgue Control) and Countersteer Support with trailer stabilisation function
- Front suspension through coil springs with telescopic shock absorbers, all elements integrated in chassis leas
- Rear suspension with gas pressure shock absorbers and separate springs
- Multilink rear axle
- Wheel control: front through chassis legs and (lower) triangular wishbones (directionally stabilising steering roll radius)
- Wheel control: rear through four-link suspension with independent wheel suspension
- Front and rear anti-roll bar
- XDS electronic differential lock (2.0 litre TDI 184 PS only)

## Steering

- Electro-mechanical steering rack
- Collapsible, height and lengthways adjustable safety steering column

## Brakes

- Electronically controlled Anti-lock Braking System (ABS) with Electronic Brake-pressure Distribution (EBD)
- Diagonal twin-circuit brake system with ventilated front disc brakes and rear disc brakes
- Asbestos-free brake pad
- HBA (Hydraulic Brake Assist)

## Engines

- Front transverse-installed engine
- 1.4 litre/150 PS<sup>(01)</sup> (110 kW) petrol engine: EU6 emissions standard, four cylinder in-line direct injection turbocharged engine, with four valves per cylinder. Fitted with a turbocharger. Available with a six speed manual or a six speed automatic DSG transmission
- 2.0 litre/115 PS<sup>(01)</sup> (85 kW) common rail diesel engine: EU6 emissions standard, four cylinder in-line common rail diesel engine, with four valves per cylinder. Fitted with a turbocharger and a DPF (diesel particulate filter) with SCR (Selective Catalytic Reduction). Available with a six speed manual transmission
- 2.0 litre/150 PS<sup>(01)</sup> (110 kW) common rail diesel engine: EU6 emissions standard, four cylinder in-line common rail diesel engine, with four valves per cylinder. Fitted with a turbocharger and a DPF (diesel particulate filter) with SCR (Selective Catalytic Reduction). Available with a six speed manual or a six speed automatic DSG transmission
- 2.0 litre/184 PS<sup>(01)</sup> (135 kW) common rail diesel engine: EU6 emissions standard, four cylinder in-line common rail diesel engine, with four valves per cylinder. Fitted with a turbocharger and a DPF (diesel particulate filter) with SCR (Selective Catalytic Reduction). Available with a six speed manual or a six speed automatic DSG transmission

SCR (Selective Catalytic Reduction) requires AdBlue®, please see page 21 or visit www.volkswagen.co.uk/ technology/adblue for more details.

## Leng Widt Heigl Heigl Whee

Turni

## Effec Effec

Effec Interi Interi

With

With

Figures shown are for standard specification models. The addition of certain factory-fitted options and/or accessories may affect some of the dimensions shown.

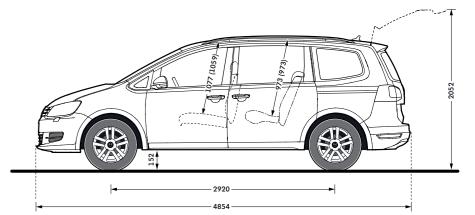
## Dimensions

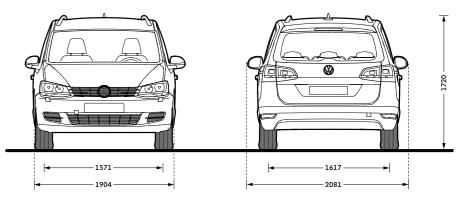
### Exterior dimensions

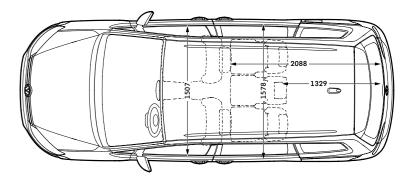
gth, mm	4854
lth - excl. door mirrors, mm	1904
ght – mm	1720
ght – opened tailgate/floor, mm	2052
eelbase, mm	2920
ning circle, m	11.9



Effective headroom - front, mm (with sunroof)	1077 (1059)		
Effective headroom – 2nd row rear, mm (with sunroof)	973 (973)		
Effective headroom – 3rd row rear, mm	945		
Interior width – front, mm	1507		
Interior width – 2nd row rear, mm	1578		
Interior width – 3rd row rear, mm	1254		







On illustrations, where arrows and figures are shown inside of the vehicle, the measurements are for interior dimensions. Where arrows and figures are shown outside of the vehicle, the measurements are for exterior dimensions.

## Maximum luggage capacity, litres VDA measuring method using

## 200 x 100 x 50mm blocks

h rear seats upright	300
h rear seats folded	2297

## CO<sub>2</sub> emissions and VED bands with optional wheels

## Effect of wheel size on CO<sub>2</sub> emissions and VED bands

Choosing larger alloy wheels than standard as an option, may result in increased fuel consumption as well as higher CO<sub>2</sub> emissions and subsequently increased Vehicle Excise Duty (VED) band. The BIK rates paid by company car drivers may also increase. This is due to the fact that larger wheels have both more aerodynamic drag and more mechanical drag, resulting in increased rolling resistance and increased wind resistance. As a result, the VED band that the vehicle falls into may increase from its original VED band when fitted with standard size wheels. In some instances, the recommended 'On the road' retail price paid for the vehicle may increase as a result of the increased VED rate. The chart below shows CO<sub>2</sub> emissions and the related VED bands for vehicles with both standard-fit wheels and larger optional alloy wheels.

5-door MP\	/ range – 7 seats		Output, PS	Standard wheel size	CO <sub>2</sub> emission, g/km*, standard wheels	First year VED £, standard wheels	Optional alloy wheel and size	CO <sub>2</sub> emission, g/km*, optional alloy wheels	First year VED £, optional wheels
s	1.4 ltr TSI	6 speed manual	150	16"	150*	200.00	16" Memphis, 17" Jarama	151*	500.00
	1.4 ltr TSI	6 speed auto DSG	150	16"	156*	500.00	16" Memphis, 17" Jarama	157*	500.00
	2.0 ltr TDI SCR	6 speed manual	115	16"	130*	160.00	16" Memphis, 17" Jarama	132*	200.00
	2.0 ltr TDI SCR	6 speed manual	150	16"	130*	160.00	16" Memphis, 17" Jarama	132*	200.00
	2.0 ltr TDI SCR	6 speed auto DSG	150	16"	136*	200.00	16" Memphis, 17" Jarama	137*	200.00
SE	1.4 ltr TSI	6 speed manual	150	16"	150*	200.00	16" Jacarta, 17" Stratford, 17" Jarama, 18" Marseille, 18" Toulon	151*	500.00
	1.4 ltr TSI	6 speed auto DSG	150	16"	156*	500.00	16" Jacarta, 17" Stratford, 17" Jarama, 18" Marseille, 18" Toulon	157*	500.00
	2.0 ltr TDI SCR	6 speed manual	150	16"	130*	160.00	16" Jacarta, 17" Stratford, 17" Jarama, 18" Marseille, 18" Toulon	132*	200.00
	2.0 ltr TDI SCR	6 speed auto DSG	150	16"	136*	200.00	16" Jacarta, 17" Stratford, 17" Jarama, 18" Marseille, 18" Toulon	137*	200.00
	2.0 ltr TDI SCR	6 speed manual	184	16"	138*	200.00	16" Jacarta, 17" Stratford, 17" Jarama, 18" Marseille, 18" Toulon	139*	200.00
	2.0 ltr TDI SCR	6 speed auto DSG	184	16"	140*	200.00	16" Jacarta, 17" Stratford, 17" Jarama, 18" Marseille, 18" Toulon	141*	200.00
SE NAV	1.4 ltr TSI	6 speed manual	150	16"	150*	200.00	16" Jacarta, 17" Stratford, 17" Jarama, 18" Marseille, 18" Toulon	151*	500.00
	1.4 ltr TSI	6 speed auto DSG	150	16"	156*	500.00	16" Jacarta, 17" Stratford, 17" Jarama, 18" Marseille, 18" Toulon	157*	500.00
	2.0 ltr TDI SCR	6 speed manual	150	16"	130*	160.00	16" Jacarta, 17" Stratford, 17" Jarama, 18" Marseille, 18" Toulon	132*	200.00
	2.0 ltr TDI SCR	6 speed auto DSG	150	16"	136*	200.00	16" Jacarta, 17" Stratford, 17" Jarama, 18" Marseille, 18" Toulon	137*	200.00
	2.0 ltr TDI SCR	6 speed manual	184	16"	138*	200.00	16" Jacarta, 17" Stratford, 17" Jarama, 18" Marseille, 18" Toulon	139*	200.00
	2.0 ltr TDI SCR	6 speed auto DSG	184	16"	140*	200.00	16" Jacarta, 17" Stratford, 17" Jarama, 18" Marseille, 18" Toulon	141*	200.00
SEL	2.0 ltr TDI SCR	6 speed manual	150	17"	132*	200.00	17" Stratford, 17" Jarama, 18" Marseille, 18" Toulon	132*	200.00
	2.0 ltr TDI SCR	6 speed auto DSG	150	17"	137*	200.00	17" Stratford, 17" Jarama, 18" Marseille, 18" Toulon	137*	200.00
	2.0 ltr TDI SCR	6 speed manual	184	17"	139*	200.00	17" Stratford, 17" Jarama, 18" Marseille, 18" Toulon	139*	200.00
	2.0 ltr TDI SCR	6 speed auto DSG	184	17"	141*	200.00	17" Stratford, 17" Jarama, 18" Marseille, 18" Toulon	141*	200.00

\* Fuel consumption and CO<sub>2</sub> figures are obtained under standardised EU test conditions (Directive 93/116/EEC). This allows a direct comparison between different manufacturer models but may not represent the actual fuel consumption achieved in 'real world' driving conditions. More information is available on the Volkswagen website at www.volkswagen.co.uk and at www.dft.gov.uk/vca.

Please note: the increase in VED rate that is payable is in addition to the cost of the optional alloy wheels. Please consult your Volkswagen retailer for full details.

SCR (Selective Catalytic Reduction) requires AdBlue®, please see www.volkswagen.co.uk/technology/adblue for more details.

The size of the AdBlue<sup>®</sup> tank fitted to your car will vary depending on which Volkswagen model you have, therefore the interval between top-ups will vary. In addition, many factors such as mileage, journey type, driving style and environmental conditions can influence how much AdBlue<sup>®</sup> is consumed. A passenger car can consume approximately 1.5 litres of AdBlue<sup>®</sup> every 620 miles (1.0–1.5 litres for the Passat and Passat Estate). The chart below details the AdBlue® tank size and location.

\* Distances are approximate and the warning light may come on sooner depending on driving style, journey type, engine and vehicle load and environmental conditions

## How will I know if the system needs topping-up?

A series of warnings will be given via the driver information system, accompanied by advice/messages.

The first message is displayed when the remaining range is approximately 1,500 miles, and is repeated every 62 miles until the range reaches 1,000 miles, at which point the warning turns amber. This warning is repeated every 31 miles and is accompanied by an audible tone. If these warnings are not acted upon, the warning turns red; once this happens the car will not restart once the ignition is turned off. This is not a fault, but a required feature of the system. If this stage is reached the system will need a full top-up before the car can be restarted. Further information is available in the vehicle handbook.

## Why should I use a Volkswagen Authorised repairer for top-ups?

The top-up bottles supplied by Volkswagen have a capacity of 1.89 litres, and come complete with the adaptor nozzles that fit the Volkswagen AdBlue® tank. These are available from all Volkswagen Authorised repairers.

## AdBlue

## Your Volkswagen car is fitted with an advanced emissions control system, which helps your vehicle meet the latest EURO 6 exhaust gas regulations.

## How does the system work?

AdBlue<sup>®</sup>, a water/urea based additive, is stored in a tank (like diesel fuel), however, unlike fuel it is not injected into the engine, but directly into a specially modified part of the vehicle's exhaust. This begins a chemical reaction which removes the polluting oxides of nitrogen (NOx), converting them into harmless oxygen and nitrogen in a process known as Selective Catalytic Reduction, or SCR for short. SCR is only applicable to diesel engines and the more economically you drive, typically, the less AdBlue® you will use.

1odel (SCR derivatives only)	Tank size (Approximately)	AdBlue <sup>®</sup> tank filler location	Initial warning of low AdBlue $^{\odot}$ (2,400km/1,500 miles to go) can be expected to occur at:
haran	16 litres	Left-hand side of luggage compartment	5,000 to 6,000 miles or sooner*

- AdBlue<sup>®</sup> top-ups at authorised repairers are extremely competitive and charged by the litre, so you only pay for what you need
- Authorised repairer staff are trained to handle AdBlue<sup>®</sup>
- AdBlue<sup>®</sup> tanks need special adaptors on fillers to ensure there are no spillages
- Volkswagen do not recommend keeping top-up bottles in cars



Recharge AdBlue 1500 miles



Recharge AdBlue he engine will not start 1000 miles



AdBlue<sup>®</sup> warning lights

### Important information

- AdBlue<sup>®</sup> is not a fuel additive. This is why there is a separate AdBlue<sup>®</sup> tank
- If you put AdBlue<sup>®</sup> in your fuel tank by mistake, please do not start the engine, but contact a retailer for help
- Put only AdBlue<sup>®</sup> in the AdBlue<sup>®</sup> tank; do not fill the AdBlue<sup>®</sup> tank with any other liquids
- Prevent anything from contaminating AdBlue<sup>®</sup>
- If small quantities of AdBlue<sup>®</sup> come into contact with the vehicle's paintwork, for example, wipe them off and if necessary rinse the area with water

## Volkswagen service

Exclusions and terms and conditions apply to all warranties and plans listed. For pricing and further details of Volkswagen Warranties and Service Plans, please consult your authorised Volkswagen retailer or repairer, or visit www.volkswagen.co.uk

## The Volkswagen Warranty

### Three-vear Warrantv

All Volkswagen passenger cars come with a three-year/60,000 miles warranty, which protects your car against the failure of most technical and electrical components due to manufacturing defects. This comprises a two-year manufacturer's warranty with unlimited mileage plus a further one-year/60,000 miles (whichever is soonest) Retailer Warranty<sup>1</sup>. Should the mileage exceed 60,000 miles within the first two years, the manufacturer's two-year warranty will still be valid. Full details of the three-year warranty are available from your authorised Volkswagen retailer or repairer.

### Body Protection Warranty

The internal body sections and panels of the Sharan are covered against rusting through from the inside for 12 years. Naturally, the vehicle must be cared for in compliance with the manufacturer's operating instructions. Please consult your authorised Volkswagen retailer or repairer for full warranty details.

### Three-year Paintwork Warranty

This latest paintwork warranty, pioneered by Volkswagen, provides you with cover on a new car. Naturally, during the warranty period the car must be cared for in compliance with the manufacturer's operating instructions. Any paintwork defects, as a result of the manufacturing process, will be rectified without charge.

### Approved Accessories

A comprehensive range of accessories from alloy wheels to carpet mats is available to complement the factory-fitted option list. Volkswagen approved accessories purchased from and fitted by your authorised Volkswagen retailer at the point of vehicle sale will also benefit from the three-year vehicle warranty.

### Extended Warranty

If you order the Volkswagen Extended Warranty as an option when buying your new Sharan then you get the 100% Volkswagen Warranty and you can continue to enjoy comprehensive Volkswagen protection against many unforeseeable repair costs. Designed to your needs, you can purchase an extra one or two year's warranty up to a maximum of five years or 90,000 miles.

### Service Intervals

Volkswagen is pleased to offer you a choice on how your Volkswagen is serviced. The appropriate selection is entirely dependent on how the car is likely to be driven and its general use. To help you identify which type of service would be most suitable, please refer to the following guide.

The Fixed Service is recommended for vehicles that will cover less than 10.000 miles in 12 months and if the vehicle is likely to be used in the following way:

- Predominantly urban driving, short journeys with frequent cold starts.
- Activities regularly producing high engine loading, e.g. frequent hill climbs, driving with vehicle fully loaded and towing.
- Uneconomical driving style using high rpms with heavy acceleration and heavy braking.

The service intervals for the Fixed Service are as follows:

Oil change service -

After 1 year or 10,000 miles (15,000km), whichever is soonest. Inspection service<sup>2</sup> -

First after 2 years or 20,000 miles (30,000km), then every one year or 20,000 miles (30,000km), whichever is soonest.

The Flexible Service is recommended for vehicles with daily mileage of more than 25 miles where the vehicle is driven regularly mainly on longer distance journeys. The vehicle is driven mainly at a constant speed with minimum vehicle and engine loading, minimal towing and driven in an economical manner. With the Flexible Service the vehicle can cover anywhere between 10,000<sup>3</sup> and a maximum of 20,000<sup>3</sup> miles or 24 months (whichever is soonest) between oil changes.

The service intervals for the Flexible Service are as follows:

- Oil change service According to flexible service interval display (after 2 years at the latest).
- Inspection service<sup>2</sup> First after 2 years or 20,000 miles (30,000km), then every one year or 20,000 miles (30,000km), whichever is soonest

The up! model is only available with the Fixed Service schedule. Please consult your authorised Volkswagen retailer or repairer for advice and full details.

Please note: If you purchase a Volkswagen Fixed Price Service Plan your vehicle will follow the Fixed Service schedule.

### Volkswagen Insurance<sup>4</sup>

We want you to start enjoying your new car from day one and thanks to Volkswagen free 5 day insurance, you can. Call free on 0330 303 6930 (lines are open Monday to Friday 8am – 9pm and Saturday 9am – 5pm), provide a few details and a cover note will be sent to your retailer. They will then tax your car and you can drive it away.

2 The inspection service first at 3 years (or 40,000 miles) and then every second year (or 40,000 miles) has additional workscope.

3 The quoted mileage is based on a conversion from kilometres and is therefore unlikely to exceed circa 18,000 miles between oil changes.

4 Volkswagen Financial Services is a trading name of Volkswagen Financial Services (UK) Limited ('VWFS UK'). Registered in England and Wales number: 2835230. Registered Office: Brunswick Court, Yeomans Drive, Blakelands, Milton Keynes MK14 5LR. Financial and consumer credit services are provided by VWFS UK. Annual insurance credit is provided by Ageas Retail Limited.

Volkswagen Motor Insurance from VWFS UK is sold and administered by Ageas Retail Limited, registered in England and Wales number: 1324965. Registered Office: Ageas House, Hampshire Corporate Park, Templars Way, Eastleigh, Hampshire SO53 3YA. VWFS UK and Ageas Retail Limited are not part of the same corporate group.

## Volkswagen Ensurance<sup>5</sup>

Get three years' Volkswagen Ensurance cover for free. Every new car is registered for Volkswagen Roadside Assistance for one year except the Touareg which Another great benefit of being a Volkswagen driver. If your Volkswagen was damaged in an accident, is registered for three years. This provides vehicle roadside and home recovery in the unlikely event of wouldn't you want it fixed by a Volkswagen trained technician using only genuine Volkswagen parts? a breakdown in the UK and Europe (subject to conditions). Volkswagen Roadside Assistance can also Ensurance is Volkswagen's accident and repair cover which does exactly that. It works alongside your main be purchased for subsequent years. For full details, please contact your authorised Volkswagen retailer. comprehensive motor insurance policy no matter who you are insured with, to make sure you get the quality Exclusions and terms and conditions apply. For pricing and further details of Volkswagen Roadside Assistance, please consult your authorised Volkswagen retailer, or visit www.volkswagen.co.uk repair and service you would want. If you're involved in an accident or your car is stolen, just one call to us and we'll look after your claim from start to finish ensuring your Volkswagen is restored to the highest standard. Tax Free Sales Activate your cover and benefit from:

 A guarantee that your Volkswagen will be repaired by a Volkswagen approved repairer and Volkswagen trained technicians, using only genuine Volkswagen parts and paints.

 A dedicated Claims Manager who will manage your claim from start to finish, liaising with your insurer and the repairer so you don't have to.

 Help to recover any uninsured losses using our Legal Expenses Cover. Online claims tracking so you can keep up to date with the status of any claim.

Volkswagen Ensurance is free to all Volkswagen customers for three years and it only takes a minute to get cover. To find out more and to activate your cover, visit volkswagen-ensurance.co.uk

## Volkswagen Finance<sup>6</sup>

Volkswagen Finance specialises in providing funding solutions for Volkswagen drivers. Whether your Volkswagen is for private or business use, you can choose from a range of funding options. Solutions – a Personal Contract Plan Hire purchase

With all Volkswagen Finance products you can choose a fixed-cost maintenance plan to help you budget for your servicing and maintenance costs. No matter what finance product you choose, your local Volkswagen

retailer will be able to provide you with a personalised quote that could meet your budget and vehicle needs.

## Fuel consumption and CO<sub>2</sub> Emissions

The weight of a vehicle will influence the level of CO<sub>2</sub> emissions it produces; as a result, vehicles with higher levels of specification and factory-fitted options may emit higher levels of CO<sub>2</sub>. Choosing larger alloy wheels than those fitted as standard may result in increased fuel consumption as well as higher CO<sub>2</sub> emissions and subsequently an increased Vehicle Excise Duty (VED) band. BIK rates paid by company car drivers may also increase. In some instances, the recommended 'On the road' retail price paid for a vehicle may increase as a result of the increased VED rate. CO<sub>2</sub> is the main greenhouse gas responsible for global warming. The specifications contained in this brochure are for information purposes only and are subject to change.

AdBlue®

Diesel engines with SCR (Selective Catalytic Reduction) technology require AdBlue® which must be kept topped up. Please see page 21 or visit www.volkswagen.co.uk/technology/adblue for more details.

- Lease purchase
- Finance lease
- Contract hire

Fuel consumption and CO<sub>2</sub> figures are obtained under standardised EU test conditions (Directive 93/116/EEC). This allows a direct comparison between different manufacturer models but may not represent the actual fuel consumption achieved in 'real world' driving conditions. More information is available on the Volkswagen website at www.volkswagen.co.uk and at www.dft.gov.uk/vca.

### Volkswagen Roadside Assistance

For full details, please contact your authorised Volkswagen retailer.

### Please note:

Some illustrations in this brochure do not necessarily reflect UK specifications and may not be available. In particular, controls and some items of equipment are positioned differently for the UK.

The specifications contained in this brochure are for information purposes only and are subject to change. If you require any specific feature, you must consult your authorised Volkswagen retailer who is regularly updated with any change in specification. Please check model availability and full specification details with your authorised Volkswagen retailer prior to ordering.

Note: we would like to advise you that telephone calls to Volkswagen Customer Care may be monitored and recorded as part of our training and guality assurance processes. All our monitoring and recording processes meet Oftel regulations.

<sup>1</sup> All warranty work must be completed by an authorised Volkswagen retailer or repairer.

<sup>5</sup> Ensurance from Volkswagen Financial Services is sold and administered by Lawshield UK Limited, registered in England number: 3360532 (registered office: Lawshield House, 850 lbis Court, Lakeside Drive, Centre Park, Warrington, Cheshire WA1 1RL) and underwritten by UK General Insurance Limited on behalf of Ageas Insurance Limited, registered in England number: 354568 (registered office: Ageas House, Tollgate, Eastleigh, Hampshire SO53 3YA).

<sup>6</sup> Finance is available to 18s and over, subject to status. Terms and conditions apply. Volkswagen Finance.

# The Sharan

Volkswagen Information Service. Telephone: 0800 333 666 Internet: www.volkswagen.co.uk © Volkswagen Group United Kingdom Limited 2017. Issue: 1 June 2017.



